APOLLO 17 COARSE FINES (4-10 mm) SAMPLE LOCATION, CLASSIFICATION, AND PHOTO INDEX



۶

1 1 7

Ĵ

National Aeronautics and Space Administration LYNDON B. JOHNSON SPACE CENTER

> Houston, Texas June 1973

APOLLO 17 COARSE FINES (4-10 mm) SAMPLE LOCATION, CLASSIFICATION, AND PHOTO INDEX

...

η.

<u>ب</u>

By Charles Meyer, Jr.

June 1973

This report summarizes the range and proportions of rock types observed during a binocular microscope examination of the Apollo 17 4-10 mm coarse fines. As the examination was made through the window of the nitrogen lines at the Johnson Space Center, without the aid of thin sections or analyses of any kind, all classifications are strictly tentative. The purpose of the report is to provide lunar investigators with information on which they may select and seek allocation of particles from this size range for detailed study.

This collection of small particles from Apollo 17 is especially valuable because each individual particle is large enough for several studies (i.e., age, chemistry, and mineralogy) and because they were collected in such a way as to be unbiased by selection. Not all the 4-10 mm particles from Apollo 17 are included in this edition of this catalog. Only part of each soil sample was sieved and soils that were less than 50 grams total were not sieved at all. In addition, samples 70324, 72164, 73134, 75124, 76284, and 78464 were unavailable for description at the time this edition was printed. They are briefly described in the Apollo 17 Catalog (1). The particles that were picked out of core tubes are described elsewhere.

The systematic numbering of lunar samples used in the Apollo 17 Catalog should help the readers understand the location and scientific objective of each of these samples (1). The section of this report on sample locations was derived from the USGS Interagency Reports 69, 71, and 72 (2).

For the purpose of macroscopic examination, the particles in this catalog were dusted off individually by holding them with forceps in a jet of  $N_2$ . After dusting, the particles were separated into categories on the basis of their lithologic character as viewed through a binocular microscope. After separation into categories each group of particles was described and photographed. All of the sample descriptions and photographs are included in this catalog. The color photographs are worth a thousand words of description. The Curator's Office, JSC, maintains a file of these photos which can and should be examined before scientific investigation is planned.

References:

(1) Apollo 17 Lunar Sample Information Catalog, MSC 03211.

(2) U.S. Geological Survey Interagency Report (69, 71, 72).

# INTRODUCTION

# Acknowledgements

27

I would like to thank Ursula Marvin and Jean and Stuart Agrell for their help in describing some of the samples. Robert Sutton kindly reviewed the section on sample location. The excellent photography was performed by Victor Alexander and Al Locke. Jack Warren was especially helpful in sample preparation. A large number of other staff members in the Lunar Receiving Laboratory were helpful in many ways. Finally, I also want to thank Dianne Robinson who typed and assembled this report. Table I is a summary of the findings of this report. Stations 2, 3, and 6 contained many feldspathic fragments and Station 0, 1, 4, 5 and 9 contained many mare basalt fragments. The plagioclase rich fragments were almost always of the brecciated variety.

The following terms were used frequently:

<u>Agglutinates</u> - Agglutinates are delicate, glassy objects that often serve to bind a wide variety of individual mineral fragments, soil clods and brecciated material together. Generally, a smooth black glass makes up as much as 50 percent of the particles. The glass is usually vesicular.

Soil Breccia - Soil breccias are weakly lithified and very friable clods of soil. They are always well rounded, but they have survived the sieving and dusting and can usually be picked up by tweezers. They are about 90 percent gray aphanitic material and about 10 percent individual glass and mineral clasts.

<u>Glass</u> - Many of the soil breccias and some of the other lithic particles are coated by black glass which has apparently been splashed onto them. In addition, there are a few glass particles. They are all black and often vesicular; sometimes they are devitrified.

<u>Mare Basalt</u> - The floor of the Taurus-Littrow valley is apparently flooded by a mare basalt material similar to the rocks from Apollo 11. Fragments of this material range in grain size from about 2 mm down to aphanitic. They contain up to 20 percent opaques (probably ilmenite), 50 percent brown clinopyroxene, and 30 percent plagioclase, Some particles have up to a few percent of olivine - generally of a slightly larger grain size. These fragments are usually vuggy and vesicular. The vugs (up to 20 percent) are usually lined with euhedral crystals of the matrix minerals and the vesicles (up to 5 percent) usually have drussy white linings.

<u>Aphanitic Basalt</u> - The mare basalt fragments, range in grain size down to aphanitic. The aphanitic variety is usually dense and black and may have more ilmenite than the more coarse grained equivalents. Sometimes phenocrysts of olivine are present. A few particules in this category may be fine-grained breccia.

<u>Breccia</u> - The fragments called breccia in this report are equivalent to the "microbreccia" material described in the main sample catalog. They are rich in mafic minerals and probably derived from the mare basalt material. The presence of a few percent of plagioclase-rich material in the clasts of these breccias indicate the addition of highland material. Feldspathic Breccia - The light colored breccia particles in this collection are termed feldspathic breccia if they contain over 60 percent plagioclase and if they are not of an annealed appearance. Much of the plagioclase in these particles is chalky white and probably highly shocked. The mineral assemblage of these light colored breccias also includes a gray mineral (probably orthopyroxene) and a few percent opaque mineral. Sometimes a light colored glass is associated with these particles.

"Anorthositic" Breccia - The transition from feldspathic breccia is gradational. Many of the plagioclase rich breccias have an annealed or recrystallized texture and are termed anorthositic breccia in this report. These light colored particles have a dense or coherent metaclastic texture and are made up predominantly of plagioclase and probably a good deal of orthopyroxene. Most of these particles are aphanitic.

<u>Feldspathic Basalt</u> - There are a number of plagioclase rich particles (especially from station 6) that I thought may have a finegrained igneous texture. Such particles are important because there are no reported equivalent to this category in the rake samples or large rocks. However, it is possible that these particles may instead be of a highly metamorphosed origin. The major mineral was plagioclase (60-80 percent) and a gray material - probably orthopyroxene. The grain boundaries appeared distinct, especially those of the opaques which made up a few percent of the assemblage.

Ë

Anorthosite-Norite-Troctolite - A few plagioclase rich particles had a slightly larger grain size (2-4 mm) and were included in these categories. One particle had several percent pink spinel and some had olivine or orthopyroxene. However, it was disappointing not to find more particles that belong in these categories.

Sample #	Glass	Soil Breccia	Agglutinate	Mare Basalt	Aphanatic Basalt	Dark Breccia	Breccia	Feldspathic Breccia	Anorthositic Breccia	Feldspathic Basalt	Anorthosite Norite	Location
70064				3				1	1		1	Jack Schmitt's Pockett
70164		1	2	4	1	1		1			1	ALSEP site
70184				3			2		1			Deep core site
70274			1	5	2	1	1	1	1		1	SEP site
70314		1	2	6	3							LRV-12
70324	1	1		10			3					LRV-12
. <u></u>						1				1		
71044	3	1		21	6				1			St. la 1-2 cm
71064	1			77	17	4			1			St. la 5-6 cm
71134		2		1	1							St. la
71154		1		7	1	1						St. <u>l</u> a
71504	4	7		27	1	8			2			St. la Near Rake Sample
72134	Τ		2	27	17	13		T				LRV-1
72144	2	2	2	1		2		<u> </u>	1			LRV-2
72224	1							28	3	1		<b>St.</b> 2
72244			2					11	13			St. 2
72264			4				3	14	3			St. 2
72324	1		1				1	†·	2			<b>S</b> t. 2
72434	1	<u>†</u>	<b> </b>					1	7			St. 2
72444		5	5	1.				9		2		St. 2 Trench 0-4 cm
72464			[				1	3			3	St. 2 Skim
72504		2	2				14	20				St. 2 Near Rake Sample
72704				1		3		10	3		3	Near Nansen Rake Sample
							r			1 1		

Sample #	Glass	Soil Breccia	Agglutinate	Mare Basalt	Aphanetic Basalt	Dark Breccia	Breccia	Feldspathic Breccia	Anorthositic Breccia	Feldspathic Basalt	Anorthosite Norite	Location	
73124	1		2	1					]			St. 2a Skim	
73134	1		- 117	Lithic	fra	gments	;"-			[]		St. 2a	~
 73144	1			1			1	18	2	[	5	St. 2a Trench 15 cm	
73154							1	1			1	<b>St.</b> 2a	
73214	1			<b></b>	<b></b>		1	7			2	st. 3	
73224							1	5			1	St. 3	
73244	3	24	1	5	1	1	10	25	5		3	St. 3 Trench 0-5 cm	
73264	1		3	2		[]		12	8		[ <b></b> ]	St. 3 Trench 5-10 cm	
73284	1			1			2	12	3.0			St. 3 Trench 5-10 cm	
	1			<b> </b>									
74114	1	20					10					LRV-5	
74124						1				2		lrv-6	
74244	5	13		21	25	5	1					St. 4 Trench	
<del></del>					<b></b>							₩₩₽₽₩₽₩₩₩₽₩₩₽₩₩₽₩₩₽₩₩₽₩₩₽₩₩₽₩₩₽₩₩₽₩₩₽₩₩	
75064				33	1							St. 5	
7508 <sup>1</sup> 4	1		8	43	13	15			5			St. 5	
75114	+			1.1	. 7	10	[					LRV-7	·
75124	1		-"	Basal	fra/	gment	\$"-					LRV-8	N.
·	1							 					·
76034	2	2		2							6	st. 6	
76124	1	<u>1</u> 8		ļ		[]	[]	[	1.1			LRV-9	
76134	1			2		3					8	LRV-10 Turning Point Rock	
76224	1	6	4	+			1	5	2	5		st. 6	
76244	1	<u>†</u> ,		1		<u> </u>	<b>_</b>	<b> </b>		4	h	st.6	×

Sample #	Glass	Soil Breccia	Agglutinate	Mare Basalt	Aphanatic Basalt	Dark Breccia	Breccia	Feldspathic Breccia	Anorthositic Breccia	Feldspathic Basalt	Anorthosite Norite	Location
76264		13		4				4.	12	7		st.6
76284				<sup>11</sup>	see d	escri	ption	"				St. 6
76324	1	2		2	3			33	9	11	2	st.6
76504		18	9	7		6	1	13			8	St. 6 Near Rake Sample
a de la constante de la consta												
77514						1		2				St. 7
77534				6		2		7			2	St. 7
<u></u>												
78124		11	3	1								LRV-11
78224		4	5	2								st. 8
78234								2			2	st. 8
78424						6					2	St. 8 Trench 15-25 cm
 78444		2	1	1				1				St. 8 Trench 6-15 cm
78464	2					6						St. 8 Trench 1-6 cm
						1		1				St. 8 Skim 0-1 cm
78504	4	14	4	18	20	5	12	3	4			St. 8 Near Rake Sample
79124	5			1		50				1		St. 9
79224	5	4		14		5						St. 9 Trench 0-2 cm
79244	1	18		5	5	2		3			4	St. 9 Trench 2-7 cm
79264	7	6		11	14		5		8		1	St. 9 Trench 7-17 cm
79514	1	2		3		2	2				1	St. 9

Ľ.

-

17

The landing site for Apollo 17 was located near the center of Taurus-Littrow Valley (Figure 1). In this area fine-grained mare basalts are overlain by a regolith that may contain dark mantling material. The valley floor is smooth and only gently rolling. Loose surface rocks range in size up to a maximum of 4 m in the ALSEP area. The craters in the landing area are subdued and most of the observable surface blocks may be ejecta from Camelot (600 m diameter and approximately 1 crater diameter to the west). The crew did not recognize a layer of dark mantle that was distinct from the regolith. The dark mantle unit can be seen in premission photographs and one of the objectives of the mission was to sample it. Possibly gardening of dark mantle and normal regolith may have destroyed original dark mantle depositional characteristics.

Sample 70164 is from a fillet of a 1.5 m boulder near the ALSEP site. Sample 70184 is from a typical soil collected about 3 m from the deep core site and included a large basalt fragment. 70274 was collected at the SEP site 180 m from the LM at azimuth 073° and it also included a basalt fragment. 70314 and 70324 were collected at the end of EVA-3 (LRV-12) near Sherlock crater about 1 km to the east of the LM. 70054 is from the residue of the BSLSS which also included several large rocks. 70064 (bag 15E) is from Jack Schmitt's pocket.

\$

NASA **5-73-**24071

)

1

.

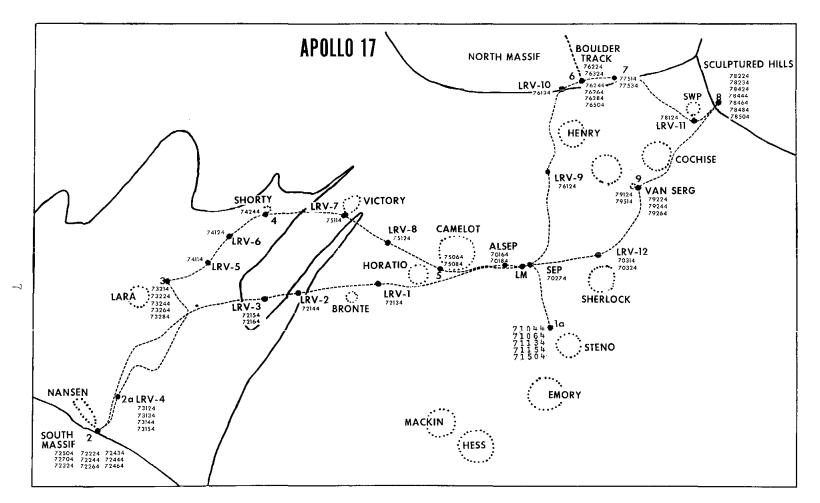
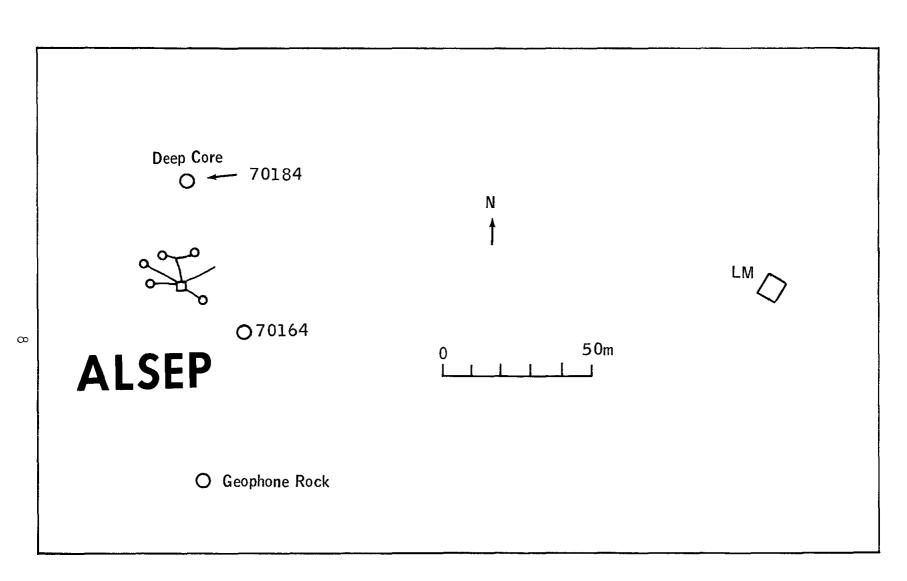


Figure 1

Sketch map of EVA traverse and sample collection stations See figure 1 of Apollo 17 Lunar Sample Catalog (1) Also see detailed map in USGS IR72 (2)

· · · · · ·



j,

te.

)

à ...

Ì



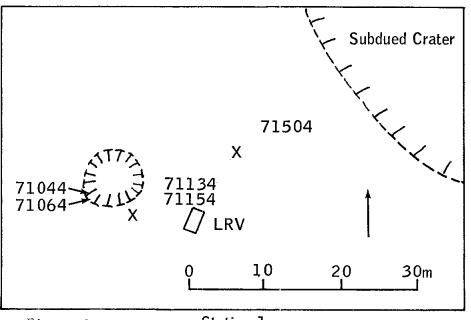
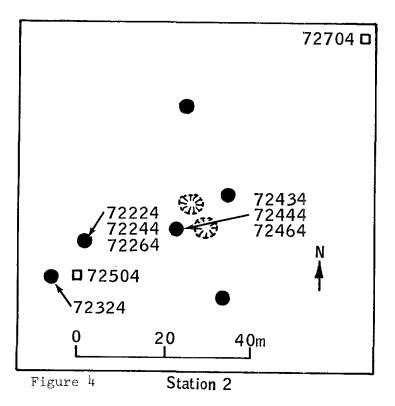


Figure 3

Station 1a

# Station la


Station la is located on the subdued ejecta blanket of Steno crater about l km south of the SEP and about 150 m from the northwest rim of Steno. Most of the craters in the station area are subdued; ejecta is readily apparent only around the 10 m blocky crater which was the prime sampling area. Sample 71044 (1-2 cm deep) and 71064 (5-6 cm deep) were collected in the shadow of a boulder on the rim of the 10 m blocky crater. Samples 71134 and 71154 were collected during sampling of the chip hammered off of a rounded boulder nearby. 71504 was collected with the rake sample which was collected away from the prominant block population.



## Station 2

Sample 72134 (LRV-1) was collected on a ray from one of the rare, blocky rimmed craters (10-15 m) in the generally block-free area between Horatio and Bronte craters. The soil in the area appeared typical of the dark mantle region. Sample 72144 (LRV-2) was scooped from the bright rim of a small crater on the tongue of the light landslide about 3.5 km west of the LM. Sample 72164 (LRV-3) is from the dark mantle region between the tongues of the light landslide and about 4.3 km west of the LM.

Station 2 was located at the foot of South Massif near the contact between the landslide and South Massif slope materials. The station area was near several boulders that probably either rolled or were ejected from a crater higher on the massif. Sample 72224 is from a fillet (top 3 cm) "up underneath an overhang" of a 2 m boulder, but was not permanently shadowed because the overhang faces east. 72244 is another sample of fillet (to a depth of 5 cm) and 72264 is a skim sample from the upper 1 cm of soil. 72324 is a permanently shadowed soil from about 20 cm under an overhang of another 2 m boulder. 72434 is from soil obtained by scooping up two rock chips. 72444 (upper 4 cm) and 72464 (skim sample) are from soil under a 2/3 m boulder. 72504 was collected near the rake sample and should be representative of surface material from South Massif. 72704 was collected near a second rake sample taken closer to Nansen Crater and is probably landslide material.



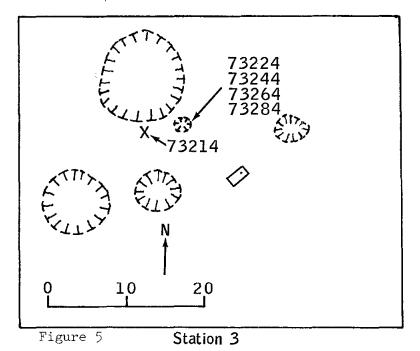
NASA AS17-138-21149 Figure 6

---.

Trench at Station 3

## Station 2a

Station 2a was located east of Nansen crater 600 m northeast of Station 2 on the light colored material of the landslide. The crew described the surface material as blue-gray soil to a depth of about 5-10 cm and a lighter color soil below. 73124 was collected from the upper few centimeters near the trench. 73144 was from 15 cm below the surface in the trench and may be the most representative sample of land-slide material returned because of its depth below the surface and distance from South Massif and the dark mantle regions. 73134 and 73154 were from soils collected while scooping up rock fragments.



### Station 3

Station 3 is located on light colored landslide material near the base of the scarp and approximately 50 meters east of the rim of Lara crater. Lara crater (500 m diameter) is the largest crater in the area and is probably covered by the landslide material such that the samples that were collected are probably related to the landslide and not to Lara crater ejecta. The 10 m diameter crater that was sampled appears to have penetrated only landslide materials. 73214 was collected from the rim of the 10 m crater. 73224 was a skimmed soil sample from the upper 1/2 cm of the soil near the trench. The trench (~10 cm deep) showed that medium-gray surface material overlies a lighter gray layer about 3 cm thick, which in turn, overlies marbled light and mediumgray material, Figure 6.

Sample 73244 was from the upper 5 cm of the trench and contains both medium-gray surface layer material and light-gray material from below the surface. 73264 is from 5-10 cm below the surface and is from the medium-gray part of the marbled zone. 73284 is also from 5-10 cm below the surface, but is from the light-gray part of the marbled zone.

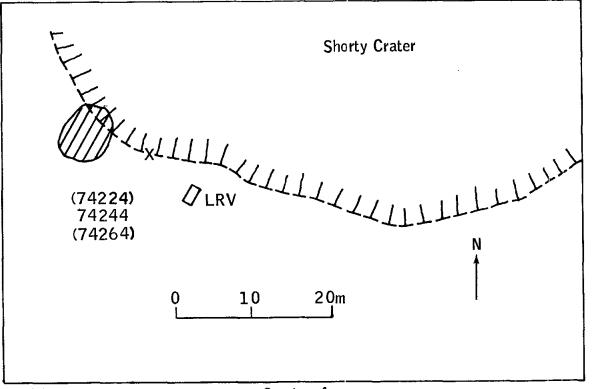


Figure 7



# Station 4

Two LRV samples were collected on the traverse to station 4. 74114 (LRV-5) was collected at an unusually blocky 15 m crater about 700 meters northeast of station 3. 74124 (LRV-6) was collected in the lightcolored landslide material 1.1 km northeast of station 3.

Station 4 was located on the south rim of Shorty, a 110 m crater near the north edge of the landslide. Shorty is interpreted as a young impact crater. A trench dug in the rim crest exposed compact reddish soil buried beneath a 1/2 cm thick gray soil (Figure 8). 10 cm-wide yellowish bands form the southwest and northeast margins of the deposit and these are in steep sharp contact with the gray soil adjacent to the colored soil. 74220 is a sample of the orange soil which has not been sieved. 74244 is from the gray soil at the southwest of the meter-wide band of orange soil. 74260 (also unsieved) is from the northeast side.



NASA AS17-137-20986 Figure 8

Trench With Orange Soil at Station 4

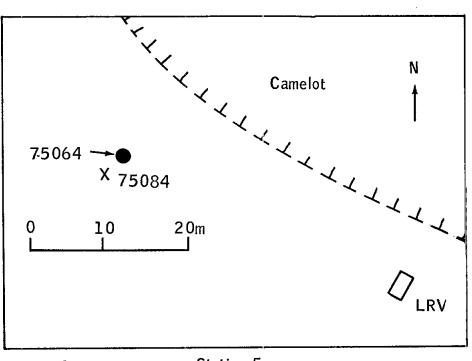


Figure 9

Station 5

## Station 5

Two LRV samples were collected on the traverse to station 5. 75114 (LRV-7) is from the rim of Victory which was judged by the crew to be a series of craters. The ejecta blanket and rim appeared to be blanketed by dark mantle and the presence of landslide material was not detected by the crew at the sample site. 75124 (LRV-8) was collected at an area that was away from ejecta of any large crater and is considered a good sample of dark mantle material.

Station 5 is located within a block field on the southwest rim of the large (600 m) crater Camelot. The sample area is crowded with subrounded boulders of basalt of uniform lithology. Dark mantle material appears to partly bury these boulders which are themselves apparently cleaned by the zap-pitting process. 75064 is from a soil collected from a small hollow (1 cm deep) in a flat boulder several meters across at a point 1/2 m from the edge. A local impact probably threw this soil onto the rock. 75084 is a typical soil scooped from the upper 5 cm of the regolith.

# Station 6

Two rover samples 76124 (LRV-9) and 76134 (LRV-10) were collected along the traverse to station 6. 76124 was scooped from the upper few centimeters of typical soil about half-way between SEP and station 6. Possibly some of these fragments are from Henry crater. 76134 was collected on the north side of Turning Point Rock and may include material from the fillet of this rock.

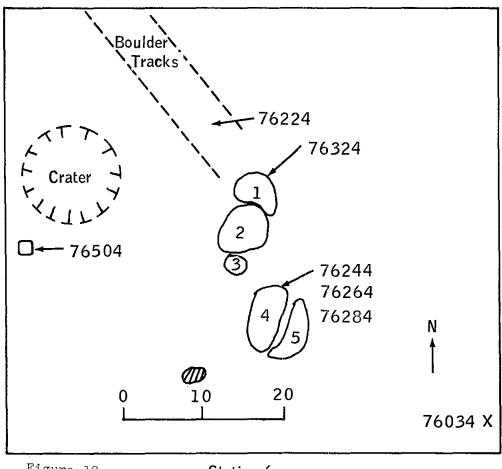


Figure 10

Station 6

Station 6 was at a cluster of five boulders on the south slope of North Massif. This area is covered by many large blocks and smaller fragments which have come from higher on the slope. 76224 was collected within the boulder track leading to this cluster of boulders (which may have originally been one boulder). This soil is similar to the other soils collected in the area of station 6. 76324 was collected from the top surface of boulder No. 1 and is also similar in color to other soils in the area of station 6. It was probably derived from soils upslope and transported by some cratering event to the top of the boulder.

Boulder No. 4 has a prominant north overhang, beneath which a shadowed sample  $762^{14}$  was collected along with two samples (76264 and 76284) which were collected outside the shadow. Sample  $7650^{14}$  was collected on the ejecta blanket of a 10 meter crater along with a rake sample 76535. Another sample  $7603^{14}$  was collected a few meters downslope from station 6.

## Station 7

Station 7 was located at the base of the North Massif, just above the break in slope between the valley floor and the massif. The two soils from this station (77514 and 77534) were both bagged with rock fragments selected from the surface. "Bag 542 is another bag of goodies" LMP.

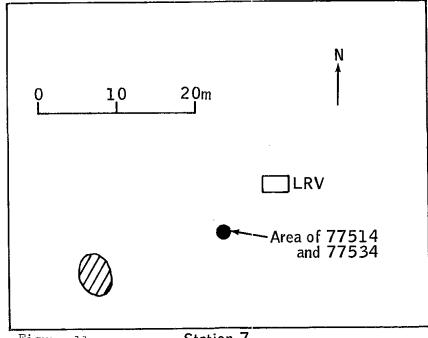


Figure 11

Station 7

# Station 8

On the traverse to station 8 the crew collected a LRV-11 sample (78124) near the rim of SWP crater. The rocks in the sample area were identified by the crew as clods of soil breccia that break up easily.

Station 8 was located at a moderately inclined transition zone between the sculptured hills and the valley floor. The crew climbed up towards the hills to sample a 2/3 m gabbroic boulder. Large rocks and boulders were rare in the station area. None of the craters had raised or blocky rims. With the exception of the boulder, all the rocks larger than 20 cm had the appearance of mare basalt. Sample 78224 was collected from beneath the 2/3 m boulder and 78234 from the top and included chips of the boulder. A 25 cm deep trench was sampled at the bottom (78424 = 15 to 25 cm) and in the middle (78444 = 6 to 15 cm, 78464 = 1 to 6 cm). Sample 78484 was skimmed from the upper 1/2 to 1 cm at the edge of the trench. (Figure 13) Sample 78504 was scooped from the rake sample area near a 10 m crater.

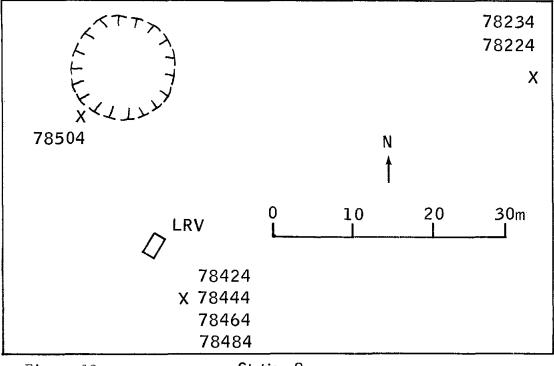


Figure 12

Station 8



NASA AS17-142-21723 Figure 13

Trench at Station 8

## Station 9

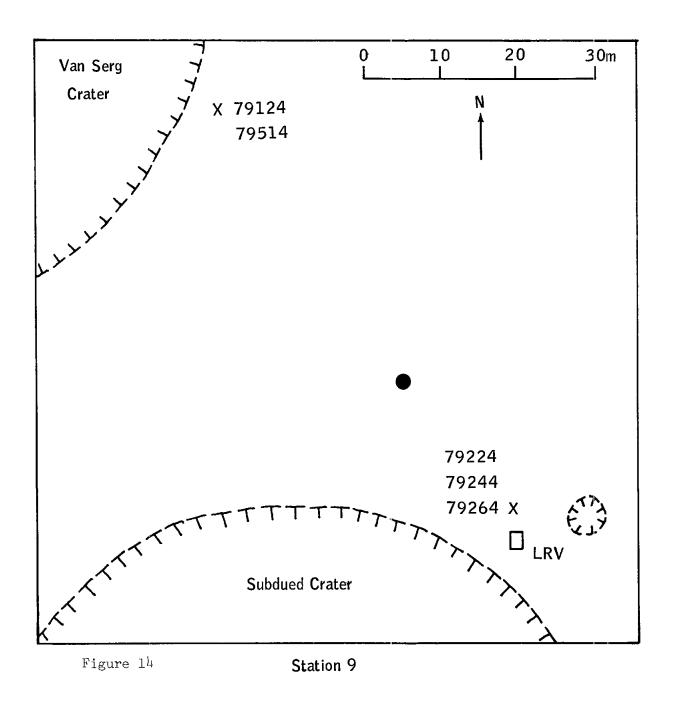
.


Van Serg Crater (90 m in diameter) is a fresh young impact crater with a raised blocky rim and well defined ejecta blanket. Station 9 was on the southeast rim of this crater. The large samples returned are dominated by a dark matrix breccia. The trench samples (about 70 m to the southeast of crater rim) exposed about 10 cm of a light gray soil unit below a 7 cm upper dark unit (Figure 15).

79224, approximate depth 0-2 cm 79244, approximate depth 2-7 cm 79264, approximate depth 7-17 cm

Samples 79124 and 79514 were collected on the center rim near a boulder that was also sampled.

NOTE: 79160 was not returned from the lunar surface!






NASA AS17-142-21827

Figure 15

Trench at Station 9


## 70054,1 Breccia 50 particles, 63.81 grams

Coherence: Tough Shape: Plate-like and angular Surface: Fresh Color: Tannish gray (greenish gray?) Mineralogy: 60% plagioclase, 30% gray mineral, 10% greenish mineral Remarks: All identical to each other; annealed texture. Photo Number: S-73-23478




## 70054,2 Anorthosite 25 particles, 30.6 grams

Coherence: Friable Shape: Subrounded Surface: Fresh Color: White Mineralogy: 98% chalky white plagioclase, 2% light gray, phenocrysts ~1 mm. Remarks: All identical to each other Photo Number: S-73-23479



#### Anorthosite 179 particles, 23.59 grams


Coherence: Friable Shape: Subrounded Surface: Fresh Color: White Mineralogy: 98% chalky white plagioclase, 2% light gray, phenocrysts ~1 mm. Remarks: All identical to each other Photo Number: S-73-23480



## 70054,4


## Soil Breccia 15 particles, 7.10 grams

Coherence: Very friable Shape: Rounded Color: Black Mineralogy: 98% aphanitic, 2% white clasts Remarks: All the same as one another and as ,5; similar to 79035. Photo Number: S-73-23481



#### Soil Breccia 84 particles, 10.410 grams

Coherence: Very friable Shape: Rounded Color: Black Mineralogy: 98% aphanitic, 2% white clasts Remarks: All the same as one another and as 79035. Photo Number: S-73-23482




## 70054,6 Basalt 21 particles, 7.010 grams

Coherence: Tough, equigranular Shape: Angular Surface: Fresh Color: Dark gray Mineralogy: 50% pyroxene, 40% plagioclase, 10% opaque Remarks: Grain size 0.2 mm. Photo Number: S-73-23483

~~·.

....




#### Basalt 15 particles, 3.940 grams

Coherence: Tough equigranular Shape: Angular Surface: Hackly Color: Light gray Mineralogy: 50% plagioclase, 15% opaque, 35% light brown pyroxene. Remarks: Grain size 1-2 mm; similar to each other; some of these are similar to 70017 which was in this bag. Photo Number: S-73-23484




70054,8 Basalt(?) 11 particles, 3.010 grams

Coherence: Tough Shape: Subrounded to angular Color: Gray Mineralogy: Aphanitic Remarks: Variable texture. Grain size all less than 0.5 mm. Photo Number: S-73-23485




#### Agglutinate 2 particles, 0.860 grams

Coherence: Delicate Shape: Irregular Surface: One particle has shiny glass coat Color: Gray Mineralogy: 50% black vesicular glass, 50% light gray soil Remarks: One particle has marble texture. Photo Number: S-73-23486



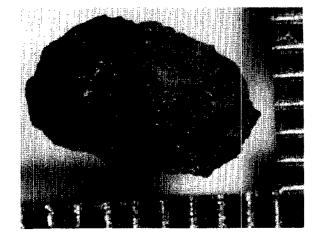
70054,10 Breccia 10 particles, 2.630 grams

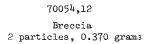
Coherence: Tough Shape: Irregular Surface: 40% coated with vesicular black glass Color: Dark gray Mineralogy: 90% dark aphanitic matrix with 10% white clasts Photo Number: S-73-23487



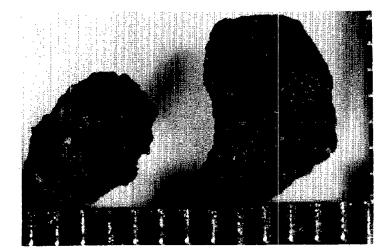
### Glass 1 particle, 0.250 grams

Coherence: Tough Shape: Rounded, blocky Color: Dark greenish gray Mineralogy: All glass Photo Number: S-73-23488






Coherence: Friable Shape: Subangular Color: Brown Mineralogy: 50% plagioclase, 40% pyroxene, 10% matrix Remarks: Grain size ~0.5 mm. Photo Number: S-73-23489



-.


## Feldspathic Basalt 3 particles, 0.660 grams

Coherence: Tough Shape: Angular, 5% Vugs (0.5mm) Color: Tannish gray Mineralogy: 70% plagioclase, 25% orthopyroxene, 5% yellow green olivine Remarks: This may be a metamorphic rock Photo Number: S-73-23490




#### Anorthositic Breccia 5 particles, 0.570 grams

Coherence: Tough Shape: Angular to rounded Color: White Mineralogy: 80% plagioclase, 20% gray mineral Remarks: Annealed breccia texture, one particle has 10% vesicles Photo Number: S-73-23491




## 70064,1 Basalt 3 particles, 0.57 grams

Coherence: Tough Shape: Subangular to subround Color: Dark gray (N4) Mineralogy: Aphanitic (one olivine crystal) Photo Number: S-73-21372



#### Annealed, Plagioclase Rich Breccia 1 particle, 0.19 grams

Coherence: Tough Shape: Angular Surface: Broken Color: Light gray Mineralogy: ~80% plagioclase, ~20% gray material (orthopyroxene?) Photo Number: S-73-21374




## 70064,3

## Plagioclase Rich Brecčia l particle, 0.1 gram

Coherence: Friable Shape: Rounded Color: White Mineralogy: 90% plagioclase, 10% green mineral (or glass?) Photo Number: S-73-21375

.....

٠.



### Basalt

## 4 particles, 0.725 grams


Coherence: Friable to coherent; with some penetrative fracturing Shape: Angular

Surface: Granular; one surface of one grain coated with thin dark layer of dust(?); no zap pits observed

Color: Light cinnamon with white plagioclase laths visible to naked eye

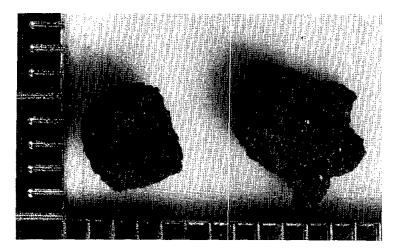
Mineralogy: Plagioclase (white) laths up to 2 mm long. Cinnamon pyroxene grains and lustrous black ilmenite.

Remarks: Similar to 70165, grain size 1 mm Photo Number: S-73-18711



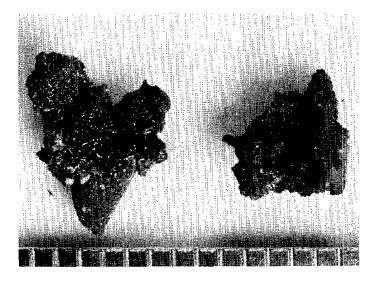
### 70164,2 Basalts 2 particles, 0.200 grams

Coherence: Coherent Shape: Rounded Surface: Granular, with small irregular cavities; no euhedral minerals in vugs. Some surfaces partially dust covered Color: Dark reddish gray Mineralogy: Plagioclase, brown pyroxene, ilmenite. Average grain size 0.2 mm Photo Number: S-73-18712



# Glass-Welded Agglutinates 2 particles, 0.140 grams


Coherence: Coherent
Shape: Irregular, delicate
Remarks: These particles consist of dark gray soil microbreccias,
with angular white, yellowish, and cinnamon clasts, welded into
aggregates by crusts and filaments of vesicular brownish-black
glass.
Photo Number: S-73-18713



### 70164,4

### Soil Breccia 1-1/2 particles, 0.101 grams

Coherence: Friable; one piece broke off during examination Shape: Rounded Surface: Grainy Color: Dark gray Remarks: Very fine-grained clastic matrix; clasts angular to rounded, white, yellow, cinnamon, lustrous black. Particle does not appear strongly annealed. No glass coating or zap pits observed. Photo Number: S-73-18714



٩.,

### Plagioclase Rich Breccia 1 particle, 0.305 grams


Coherence: Friable to coherent

Shape: Angular, slabby

Surface: Rough, grainy; with one small patch of thin black glass on surface that is stained, one coated with light brown material Color: White


Mineralogy: Plagioclase (60%) mainly in chalky white ill-defined domains and vitreous tablets. Mafic silicate (40%), small yellow grains ~0.3 mm. Opaques: very small and sparse (~1%). A few thin veinlets of black glass. This fragment appears to be a noritic (or troctolitic) rock crushed in situ. Mafic silicates are evenly distributed throughout, but the feldspar has been partially converted to chalky material and may include maskelynite.

Photo Number: S-73-18715



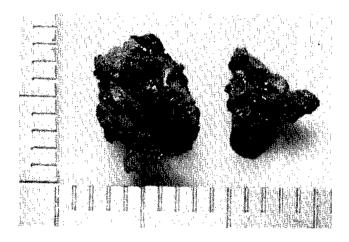
### 70184,1 Basalt 3 particles, 1.436 grams

Coherence: Tough Shape: Angular, 10% Vugs Surface: Freshly broken Color: Gray (N5) Mineralogy: 45% plagioclase, 45% brown pyroxene, 10% opaques Remarks: Possibly pieces of 70185. Grain size ~2 mm Photo Number: S-73-19423



#### Breccia Mixed with Vesicular Glass 2 particles, 0.208 grams


Coherence: Delicate Shape: Angular, marbled texture, vesicles (5mm) Color: Black glass, gray breccia Remarks: These two particles were probably originally part of each other Photo Number: S-73-19427



,,


# 70274,1 Basalt 5 particles, 1.27 grams

Coherence: Tough Shape: Angular Surface: Freshly broken Color: Gray (N5) Mineralogy: 45% plagioclase, 40% light brown pyroxene, 15% shiny black ilmenite Remarks: Similar to 70275 Photo Number: S-73-21383




Agglutinate 1 particle, 0.08 grams

Coherence: Friable Shape: Angular, irregular Surface: Vesicular glass on one side, gray matrix breccia on other Color: Gray Mineralogy: Glass and breccia Photo Number: S-73-21387



70274,3 Basalt 2 particles, 0.2 grams


Coherence: Tough Shape: Angular,5 % Vugs Surface: Fresh Color: Dark gray Mineralogy: Aphanitic, 1% olivine Photo Number: S-73-21385



·**-**·-~


#### Breccia 1 particle, 0.67 grams

Shape: Subrounded Surface: 5% glass coating Color: Gray Mineralogy: 70% dark gray matrix (fine-grained), 30% white clasts Remarks: Similar to breccias from station 9 Photo Number: S-73-21384



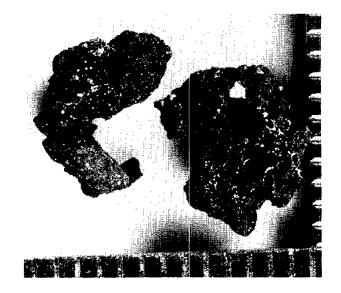
# 70314,1 Basalt 4 particles, 2.24 grams

Coherence: Tough Shape: Angular, 15% Vugs (1mm) Color: Light gray Mineralogy: 45% plagioclase, 40% light brown pyroxene, 15% opaque Remarks: Grain size 1 mm Photo Number: S-73-21377



### Agglutinates 2 particles, 0.27 grams

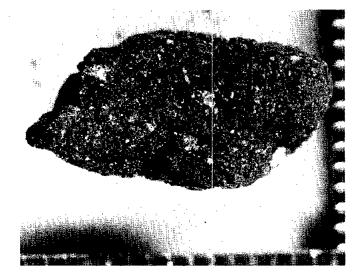
Coherence: Delicate Shape: Irregular Surface: Irregular, with some shiny vesicular black glass Color: Dark gray Mineralogy: 50% glass, 50% dark gray breccia with white clasts Photo Number: S-73-21380



# 70314,3

#### Soil Breccia 1 particle, 0.85 grams

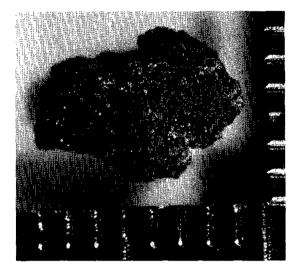
Coherence: Friable Shape: Rounded Surface: Grainy Color: Dark gray Mineralogy: 40% plagioclase, 60% mafic or glass Remarks: No large clasts Photo Number: S-73-21378



- -.

# Baselt(?) l particle, 0.21 grams


Coherence: Tough Shape: Angular Surface: Rough Color: Gray Mineralogy: 30% olivine, 30% pyroxene, 10% opaque, 30% plagioclase Remarks: Grain size ~1 mm, olivine is 2 mm Photo Number: S-73-21379



# 70314,5 Basalt 2 particles, 0.16 grams


Coherence: Tough Shape: Angular Color: Gray Mineralogy: Aphanitic Photo Number: S-73-21381

¥



### Basalt 2 particles, 1.11 grams

Coherence: Tough Shape: Subrounded, microfractures, 5% Vugs Color: Gray Mineralogy: 45% plagioclase, 45% light brown pyroxene, 10% opaque Remarks: Grain size less than 0.5 mm Photo Number: S-73-21376



PRELIMINARY DESCRIPTION Not yet dusted, photographed or subdivided


> 70324 4.00 grams

> > ----

10 vuggy basalt fragments 3 breccia fragments

### Basalt 11 particles, 6.740 grams


Coherence: Tough
Shape: Angular, 10% Vugs
Surface: Freshly broken, hackly
Color: Gray (N4)
Mineralogy: 45% plagioclase, 45% cinnamon brown pyroxene, 10%
opaque, no olivine
Remarks: One grain has shiny, thin coat of clean glass. Grain
\_ size 1 mm.
Photo Number: S-73-18717



### 71044,2

# Basalt 10 particles, 2.934 grams

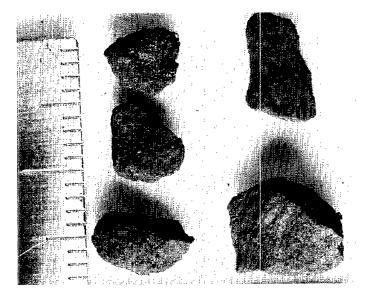
Coherence: Tough Shape: Angular Surface: Hackly Color: Gray (N4) Mineralogy: 45% plagioclase, 45% brown pyroxeme, 10% opaque Remarks: Some are vuggy (3), most are dense (7). Grain size less than 1 mm. Photo Number: S-73-18718



#### Basalt

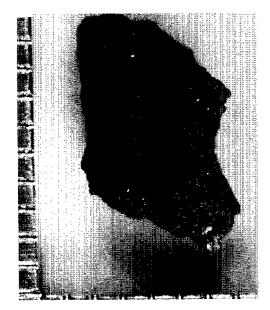
# 5 particles, 1.257 grams

Coherence: Tough Shape: Angular, no Vugs Surface: Dust adhering Color: Gray (N4) Mineralogy: Aphanitic - too fine-grained to determine mineralogy. Remarks: Similar to 71048. Photo Number: S-73-18719




# 71044,4 Basalt 1 particle, 0.248 grams

Coherence: Tough Shape: The broken area between many large (5 mm) vesicles Color: Dark gray Mineralogy: Aphanitic Photo Number: S-73-18720



#### Devitrified Glass 3 particles, 0.703 grams


Coherence: Tough Shape: Angular, blocky Surface: Dust adhering Color: Gray Mineralogy: Aphanitic Remarks: These may be very fine-grained basalts Photo Number: S-73-18721



# 71044,6


Soil Breccia l particle, 0.462 grams

Coherence: Friable and soft Shape: Rounded Color: Light gray Photo Number: S-73-18722



#### Anorthositic Breccia 1 particle, 0.194 grams


Coherence: Tough, annealed texture Shape: Subrounded Surface: Two zap pits lined with green glass and white spall area Color: Whitish gray Mineralogy: 80% plagioclase, 20% gray mineral or glass Remarks: This particle may be a "norite" Photo Number: S-73-18723



# 71064,1


#### Basalt 47 particles, 16.935 grams

Coherence: Coherent Shape: Angular to subangular; a few are irregular Surface: Rough, granular; some particles vuggy with euhedral needles on plates of basaltic minerals Color: Medium gray Mineralogy: White plagioclase, cinnamon pyroxene, black lustrous ilmenite in medium to coarse grains are visible in all particles; yellow olivine occurs in some particles -- where present at all it tends to be in clumps; one particle has olivine cemented on one smooth surface Photo Number: S-73-18725



#### Basalt 30 particles, 9.815 grams

Coherence: Coherent Shape: Angular, subangular, irregular Surfaces: Largely coated with adhering dust which smooths the grainy,rock surface Color: Medium gray Mineralogy: Same as in 71064,1 but having fewer vugs Remarks: These particles are similar in composition to those of 71064,1, but are finer-grained and more liberally coated with dust Photo Number: S-73-18726



### 71064,3

### Aphanitic to very fine-grained basalts(?) 17 particles, 5.200 grams

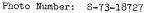
Coherence: Tough


Shape: Angular, blocky Surface: Generally smooth; some surfaces have microgrooving, others

shallow rounded cavities. Dust adhering to most surfaces. Color: Medium dark gray

Mineralogy: Indistinguishable in most cases; a few are dense ilmeniterich basalts with cavity walls lined with flat lying, felty ilmenite needles.

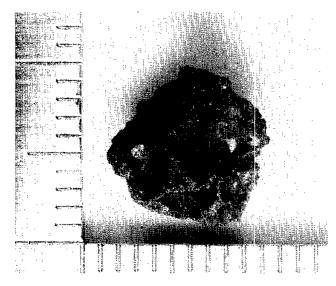
Remarks: A few of these may be glass matrix breccias but they are without obvious clasts.





#### Glass, Devitrified l particle, 0.271 grams

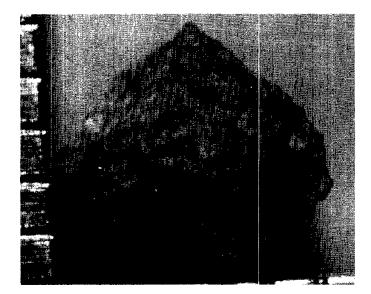
Coherence: Brittle Shape: Angular Surface: Vesicular on one surface; large smooth rounded cavities pitted with minute gas cavities; dust coated on other side. Color: Dark gray; resinous luster Photo Number: S-73-18728



71064,5

Shocked Plagioclase-Rich Rock l particle, 0.091 grams

Coherence: Coherent Shape: Subangular Surface: Fresh surfaces chalky to sugary; two surfaces dust coated; no zap pits observed. Color: Off-white Mineralogy: 80% plagioclase, 18% yellow mafic silicate, 2% opaques. Remarks: This particle appears to have been shocked in situ. The plagioclase is partly chalky (maskelynite?) but yellow silicates tend to retain their shape and fresh vitreous appearance. They and the opaques are interstitial to the plagioclase. Photo Number: S-73-18729



#### Breccia; largely aphanitic (glassy?) material enclosing small clasts and coated with soil 4 particles, 1.092 grams

Coherence: Tough Shape: Irregular Surface: Rough Color: Light gray Mineralogy: Indeterminate Photo Number: S-73-18730

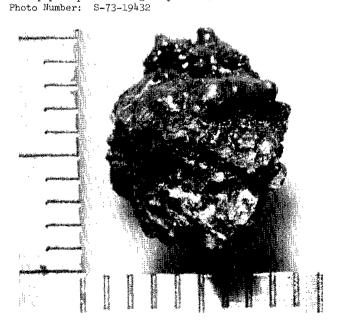


#### 71134,1

### Basalt 1 particle, 0.325 grams

Coherence: Coherent

Shape: Subrounded; roughly lenticular Surface: Partially coated with dark brown glass that is partly vitreous and partly devitrified. Fresh fractures on bottom surface show microslickensides on some areas. Mineralogy: Plagioclase (white laths), pyroxene (cinnamon grains), and ilmenite (lustrous black); interstitial. Grain sizes are: plagioclase ~0.1 mm, pyroxene ~0.08 mm, and ilmenite ~0.06 mm. Zap pits present in glassy crust.




### Basalt

### 1 particle, 0.291 grams

Coherence: Coherent; some small non-penetrative fractures Shape: Rounded Surface: Grainy; with one 2.0 mm cavity partly lined with ilmenite needles up to 1 mm long.

Color: Dark brownish gray Mineralogy: Ilmenite-rich; black ilmenite and cinnamon pyroxene are. the main visible minerals; plagioclase inconspicuous but probably present.

Remarks: Average grain size <0.02 mm. Photo Number: S-73-19431




# 71134,3

#### Soil Breccia 2 particles, 0.210 grams

Coherence: Friable Shape: Rounded Surfaces: One surface on each particle is partially coated with black glass. Color: Matrix: medium gray; clasts mainly white, light yellow and light brown; a few are dark gray Mineralogy: Aggregated regolith materials; clasts are small, angular


to rounded and appear to include both single mineral and lithic fragments.

Photo Number: S-73-19430




#### Basalt 7 particles, 1.095 grams

Coherence: Tough Shape: Angular Surface: Fresh Color: Gray Mineralogy: 45% plagioclase, 45% brown pyroxene, 10% opaques Remarks: Average grain size is ~2 mm. Photo Number: S-73-19428




# 71154,2 Basalt l particle, 0.105 grams

Coherence: Tough Shape: Angular Surface: Hackly Color: Dark gray (N4) Mineralogy: Aphanitic, many very small vesicles(less than lmm) Photo Number: S-73-19426




#### Breccia 1 particle, 0.103 grams

Coherence: Friable Shape: Angular Color: Gray Mineralogy: 30% clasts of basalt and of plagioclase and glass and 70% dark aphanitic matrix. Photo Number: S-73-19425



71504,1 Basalt 9 particles, 2.790 grams

Coherence: Shape: Angular, 10% Vugs Color: Gray Mineralogy: 45% plagioclase, 45% brown pyroxene, 10% opaques Remarks: Some of these fragments contain a trace of olivine. Grain size ~1 mm. Photo Number: S-73-18611




----

#### .....

# 71504,2


#### Basalt 17 particles, 4.127 grams

Coherence: Shape: Subrounded Surface: Some are coated with glass Color: Gray Mineralogy: 45% plagioclase, 45% brown pyroxene, 10% opaques Remarks: Some are mottled, some are almost aphanitic. Grain size less than 1 mm. Photo Number: S-73-18612



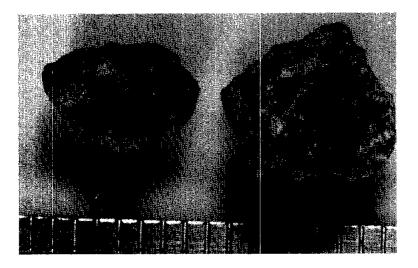
# 71504,3 Basalt 1 particle, 0.394 grams

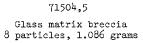
Coherence: Coherent to friable Shape: Angular,20% Vugs Color: Greenish Mineralogy: 35% plagioclase, 20% brown pyroxene, 35% olivine, 10% opaques Remarks: Grain size approximately 2 mm. This is a different kind of basalt Photo Number: S-73-18613




#### Anorthositic Breccia 2 particles, 0.575 grams

Coherence: Tough, annealed texture Shape: Rounded Surface: 10% glass coated Color: White with 10% gray inclusions Mineralogy: 90% plagioclase, 10% gray mineral or glass Fhoto Number: S-73-18614






Coherence: Tough Shape: Angular Surface: 5% vitreous glass coating Color: Gray Mineralogy: 1 mm clasts of white plagioclase (10%) in dark aphenitic matrix Photo Number: S-73-18615




# Soil Breccia 7 particles, l.137 grams

Coherence: Very friable Shape: Rounded Surface: Grainy Color: Gray Mineralogy: (1 mm) clasts of plagioclase, pyroxene and olivine in 95% dark soil matrix Remarks: No glass or glass coating Photo Number: S-73-18616



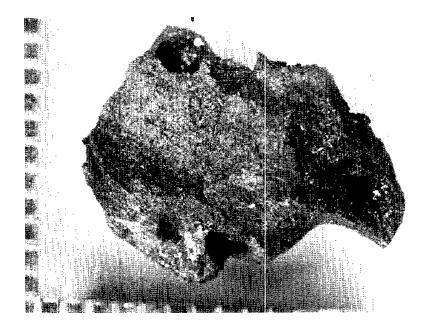
# 71504,7 Devitrified Glass 4 particles, 0.804 grams

Coherence: Tough Shape: Irregular Color: Dull black Remarks: No vesicles, these fragments may be formed by very rapid cooling as near the margin of a lava flow. Similar to aa-aa. Photo Number: S-73-18617



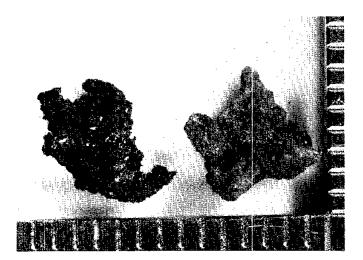
# Basalt, aphanitic to glassy 1 particle, 0.954 grams

Coherence: Tough Shape: Angular, large vesicles (2mm) Color: Dark gray to black Mineralogy: Fine laths of ilmenite Remarks: Probably has higher ilmenite content than most basalts Photo Number: S-73-18618




# 72134,1 Agglutinates 2 particles, 0.1 grams

Coherence: Delicate Shape: Irregular Color: Gray Mineralogy: 40% glass, 60% gray matrix breccia Photo Number: S-73-21798




### Basalt 27 particles, 5.55 grams

Coherence: Tough
Shape: Angular, 5% Vugs
Color: Gray
Mineralogy: 45% plagioclase, 45% light brown pyroxene, 10% opaque
Remarks: These range in grain size from 0.1 - 0.5 mm. Two particles
 in this group have trace olivine. Some of this group are almost
 aphanitic.
Photo Number: S-73-21799



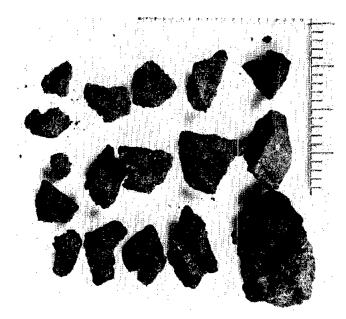
# 72134,3 Basalt 17 particles, 4.05 grams

Coherence: Tough Shape: Angular Color: Dark gray Mineralogy: Aphanitic Remarks: These basalts may be devitrified glass. Photo Number: S-73-21800



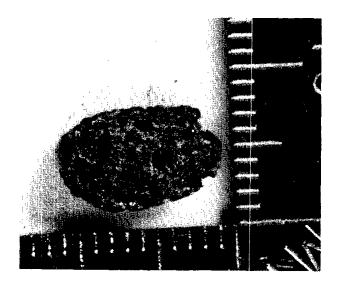
# Breccia 13 particles, 2.83 grams

Coherence: Friable Shape: Irregular Color: Dark gray Mineralogy: All matrix, few clasts Remarks: These breccias appear very similar to the aphanitic basalts in this group. Occasional clast of the more coarse basalts. Some of these are similar to 72135. Photo Number: S-73-21801



# 72144,1 Basalt 1 particle, 0.58 grams


Coherence: Tough Shape: Subrounded Surface: Fresh Color: Light gray Mineralogy: 45% plagioclase, 45% light brown pyroxene, 10% opaque Remarks: 1 mm grain size Photo Number: S-73-21808



----


### Anorthositic Breccia 1 particle, 0.12 grams

Coherence: Tough Shape: Smooth on three sides, broken on one side Color: Chalky white Mineralogy: 95% plagioclase, 5% gray glass Remarks: Very fine-grained, shocked Photo Number: S-73-21809



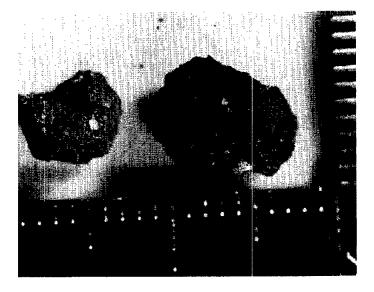
# 72144,3 Vesicular glass 2 particles, 1.07 grams

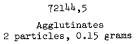
Coherence: Tough Shape: Irregular Surface: One side each particle has original glass surface with old zap pits Color: Black Mineralogy: Glass, many large vesicles. Photo Number: S-73-21810




### Breccia 2 particles, 0.52 grams

Coherence: Tough Shape: Angular Color: Dark gray Mineralogy: 80% dark, fine-grained matrix, 20% white clast 1-2 mm Photo Number: S-73-21811






Coherence: Delicate Shape: Irregular Color: Gray Mineralogy: 50% glass, 50% soil breccia Photo Number: S-73-21812



### Soil Breccias 2 particles, 0.11 grams

Coherence: Very friable Shape: Rounded Color: Light gray Mineralogy: Aphanitic Photo Number: S-73-21813



PRELIMINARY DESCRIPTION Not yet dusted, photographed or subdivided

72164 0.946 grams

3 dark breccia fragments 2 gray breccia fragments with white clasts

(largest fragment has 75-80% light gray to white clasts)

# 72224,1


Breccias 12 particles, 1.96 grams

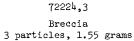
Coherence: Friable Shape: Subangular Color: Light gray Mineralogy: 90% aphanitic light gray matrix, 10% aphanitic dark gray clasts (1 mm) Remarks: All these are the same Photo Number: S-73-25433




#### Feldspathic Basalt 1 particle, 0.09 grams

Coherence: Tough Shape: Angular Color: Light tan Mineralogy: 80% plagioclase, 1% opaques, 19% light gray mineral (orthopyroxene?) Photo Number: S-73-25434





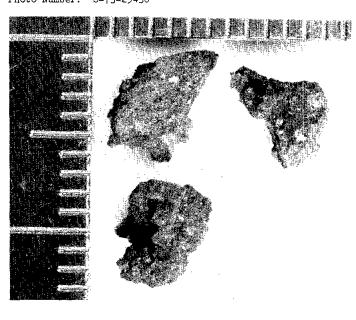
Coherence: Tough Shape: Marbled texture Color: Blue gray and white Mineralogy: 60% dark blue gray (aphanitic) and 40% chalky white Remarks: Probably feldspathic Photo Number: S-73-25435



- ---,

#### Anorthosite(?) 3 particles, 0.26 grams


Coherence: Tough Shape: Angular Color: Dark blue gray Mineralogy: 90% dark gray mineral (probably plagioclase), 10% chalky white plagioclase. Remarks: Grain size ~1 mm (cleavages suggest it is holocrystalline) Photo Number: S-73-25436



#### 72224,5


### Feldspathic Breccia 13 particles, 3.46 grams

Coherence: Tough Shape: Angular to subrounded Surface: Often dirty Color: Tannish gray Mineralogy: 5% olivine, 25% gray mineral, 70% plagioclase Remarks: Annealed texture - probably metamorphic One particle is almost all white plagioclase, Photo Number: S-73-25437



Plagioclase-Rich Breccias 3 particles, 1.08 grams


Coherence: Soft and friable Shape: Angular, marbled texture. Color: Light gray to white Mineralogy: 80% plagioclase, 20% clasts of gray glass(?) Photo Number: S-73-21815



### 72244,2

### Anorthositic Breccias 7 particles, 0.53 grams

Coherence: Tough Shape: Angular Surface: One zap pit on one particle, glass lined Color: Light gray Mineralogy: 95 - 100% plagioclase, possible 10% orthopyroxene Remarks: Annealed texture Photo Number: S-73-21816



. • ...

### Devitrified, Anorthositic Glass 6 particles, 0.52 grams


Coherence: Tough Shape: Blocky and angular Color: Light gray Mineralogy: 90% plagioclase Photo Number: S-73-21817



# 72244,4


# Breccia 8 particles, 1.76 grams

Coherence: Friable to coherent Shape: Angular Color: Light gray Mineralogy: 90% plagioclase, 10% gray mineral, orthopyroxene(?) Remarks: One particle is subrounded Photo Number: S-73-21818



# Agglutinate 2 particles, 0.02 grams


Coherence: Delicate Shape: Irregular Color: Gray Mineralogy: 20% glass, 80% soil containing 60% plagioclase Remarks: Probably one particle originally. Photo Number: S-73-21819



# 72264,1

# Agglutinate 4 particles, 0.67 grams

Coherence: Delicate Shape: Irregular Color: Dark gray Mineralogy: 50% vesicular glass, 50% dark gray matrix breccia Photo Number: S-73-21803



---.

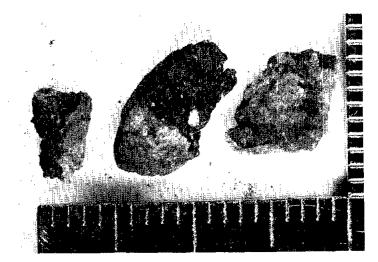
### Anorthosite 3 particles, 0.18 grams

Coherence: Tough Shape: Blocky, one particle rounded, other two angular Color: Light gray Mineralogy: 90% plagioclase, 8% MgAl2Q(?), 2% olivine Remarks: MgAl2O4 is groups of minute pink minerals in one particle only. One particle is rounded and has three zap pits. Photo Number: S-73-21804




72264,3 Breccias 3 particles, 0.58 grams

Coherence: Tough Shape: Angular Color: Dark gray Mineralogy: Dark gray matrix, probably devitrified glass (80%), 20% white clasts ~1 mm size Photo Number: S-73-21805



### Breccias 14 particles, 2.84 grams

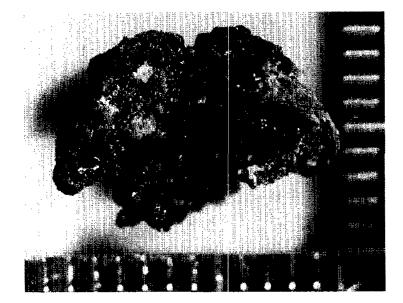
Coherence: Fragile
Shape: Vary from angular to rounded
Color: Light gray to white
Mineralogy: 85% plagioclase, 15% gray mineral or glass
Remarks: Seven particles have marked gray and light texture.
Highly shocked and partially melted in some cases. Few
large crystals of plagioclase.
Photo Number: S-73-21806



# 72324,1

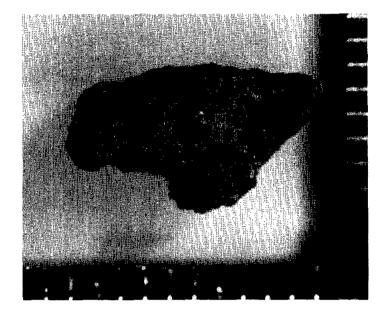
# Agglutinate l particle, 0.28 grams

Coherence: Delicate Shape: Irregular Color: Dark gray Mineralogy: 40% black shiny glass, 60% dark gray matrix Photo Number: S-73-21821



### Breccia l particle, 0.23 grams


Coherence: Delicate Shape: Irregular Color: White Mineralogy: 70% plagioclase, 30% orthopyroxene(?) Remarks: Layered mixture of vuggy white mineral layers and white glass layers Photo Number: S-73-21822



### 72324,3

#### Anorthositic Breccia 2 particles, 0.45 grams

Coherence: Tough Shape: One angular and the other rounded Color: White to light gray Mineralogy: 95% plagioclase, 5% gray mineral Remarks: 5% vug in the rounded one Photo Number: S-73-21823



# Blue Gray Breccia 2 particles, 0.31 grams


Coherence: Tough Shape: Angular Color: Blue gray Mineralogy: Aphanitic, devitrified glass matrix, plagioclase ~70% Remarks: One particle has 1 mm plagioclase crystals attached on one side. 5% vesicles 0.5 mm Photo Number: S-73-21879



# 72434,2


#### Feldspathic Basalt 1 particle, 0.12 grams

Coherence: Tough Shape: Angular Surface: Freshly broken Color: Light tan Mineralogy: 70% plagioclase (1 mm), 2-3% opaques (0.2 mm), 25% tan to greenish gray pyroxene Remarks: Probable igneous texture. Striation on plagioclase crystals. Photo Number: S-73-21878



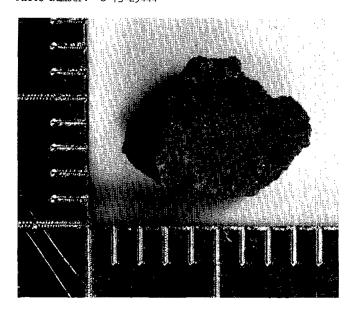
Anorthositic Breccia 5 particles, 1.01 grams

Coherence: Friable Surface: Dust covered Color: Tan to grayish white Mineralogy: 80% plagioclase, 20% gray pyroxene (or glass?) Bemarks: Some large (1 mm) crystals of plagioclase. Photo Number: S-73-21877



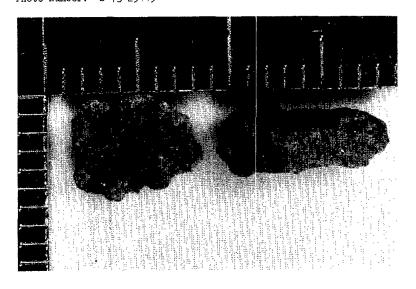
## 72444,1 Basalt 1 particle, 0.20 grams

Coherence: Tough Shape: Subrounded Surface: Glazed or polished(?) Color: Dark gray Mineralogy: 10% olivine, 10% opaques, 50% light brown pyroxene 30% plagioclase Photo Number: S-73-25444



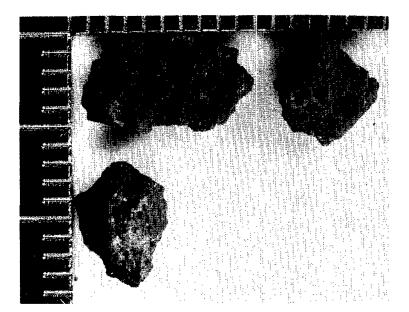
#### Feldspathic Basalt 2 particles, 0.26 grams

Coherence: Tough Shape: Angular Color: Tannish white Mineralogy: 2% opaques, 70% plagioclase, 30% gray mineral (orthopyroxene?) Remarks: Annealed possibly hornfelsic texture. Grain size ~0.5 mm. Photo Number: S-73-25445




## 72444,3 Feldspathic Breccia 3 particles, 0.44 grams

Coherence: Tough Shape: Subrounded to subangular Color: Dark blue gray Mineralogy: 80% dark blue gray aphanitic matrix (probably devitrified glass) with 20% clasts of white plagioclase Photo Number: S-73-25446



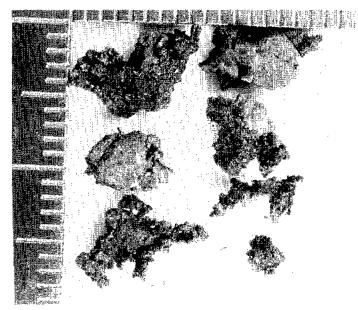
#### Feldspathic Breccia 6 particles, 1.08 grams

Coherence: Tough Shape: Subangular to subrounded Color: Light gray Mineralogy: 80% glass matrix, 20% gray and white mineral clasts Remarks: 5-10% vugs Photo Number: S-73-25447




## 72444,5 Agglutinates 5 particles, 0.31 grams

Coherence: Delicate Shape: Irregular Color: Dark gray Mineralogy: 70% vesicular black glass, 30% soil clods Photo Number: S-73-25448



## Soil Breccia 5 particles, 0.44 grams

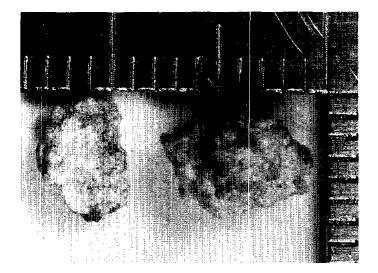
Coherence: Friable Shape: Rounded Color: Gray Mineralogy: 80% soil clods, with 20% black glass coatings Remarks: One particle is more lithified than the other and has more feldspar clasts Photo Number: S-73-25449



## 72464,1

## Anorthosites 2 particles, 0.27 grams

Coherence: Tough Shape: Angular Color: White Mineralogy: 100% plagioclase (80% translucent, 20% chalky white) Remarks: Grain size 1-2 mm Photo Number: S-73-25439




## 72464,2 Anorthosite 1 particle, 0.32 grams

Coherence: Tough Shape: Subround Surface: Dirty Color: White Mineralogy: 90% plagioclase, 10% gray mineral (pyroxene?) Remarks: Annealed texture Photo Number: S-73-25440



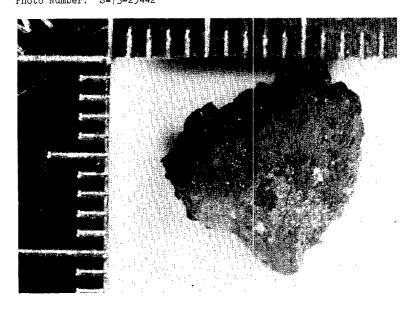
## 72464,3 Feldspathic Breccia 3 particles, 0.55 grams

Coherence: Tough Shape: Subangular Color: Tannish gray Mineralogy: ~70% plagioclase, 2% opaques, 28% gray mineral (orthopyroxene?) Remarks: 2% vugs Photo Number: S-73-25441



Breccia 1 particle, 0.58 grams


Coherence: Tough Shape: Irregular Color: Gray Mineralogy: 60% aphanitic gray matrix with 40% small (1 mm) white clasts Remarks: Vesicular glass coat on one side, small droplets of black glass on broken breccia side Photo Number: S-73-25442



## 72504,1


#### Soil Breccias 2 particles, 0.3 grams

Coherence: Friable Shape: Rounded Surface: Grainy Color: One gray, one light gray Mineralogy: 40% black glass spheres, 60% fine powder matrix Remarks: Many small spheres of glass, unlike other soil breccias Photo Number: S-73-21868




Agglutinates 2 particles, 0.08 grams

Coherence: Delicate Shape: Irregular Color: Black glass, gray breccia Mineralogy: 30% glass, 70% gray matrix breccia Remarks: Probably all one particle originally. Photo Number: S-73-21875



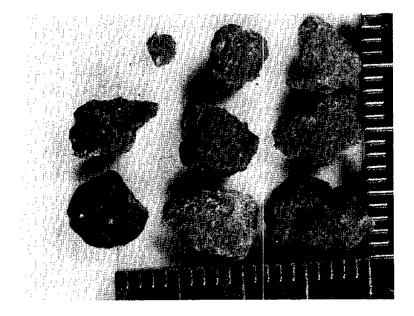
## 72504,3 Feldspathic Basalt 3 particles, 0.49 grams

Coherence: Tough Shape: Angular Surface: 10% dirt coated Color: Light tan to white Mineralogy: 80% plagioclase, 5% opaques, 10% gray pyroxene, 5% light brown pyroxene Remarks: Grain size ~0.5 - 1 mm. The particles may have a primary igneous texture. Photo Number: S-73-21874




#### Feldspathic Breccia 8 particles, 1.26 grams

Coherence: Tough, two particles partly fractured Shape: Angular, one particle is rounded Color: Light tan to white Mineralogy: 80% plagioclase, 20% gray mineral (orthopyroxene?) Remarks: Grain size 0.5 mm. Zap pits on rounded grains. Annealed possibly hornfelsic texture. 5% vugs in 4 of 8 particles. Photo Number: S-73-21873




## 72504,5 Breccia 5 particles, 0.83 grams

Coherence: Coherent to friable Shape: Angular Color: Black and white Mineralogy: 60% dark gray matrix with 40% white clasts, 0.5 - 2 mm in diameter Remarkst: Overall composition is highly feldspathic Photo Number: S-73-21875



#### Breccia 1 particle, 0.08 grams


Coherence: Friable Shape: Angular Color: White Mineralogy: 100% plagioclase Remarks: Chalky and aphanitic Photo Number: S-73-21871



#### 72504,7

## Feldspathic Breccia 8 particles, 2.13 grams

Coherence: Tough
Shape: Angular to rounded
Color: Light tan to light gray
Mineralogy: 80% plagioclase, 20% gray mineral grain boundaries
 not visible
Photo Number: S-73-21870



#### Breccia

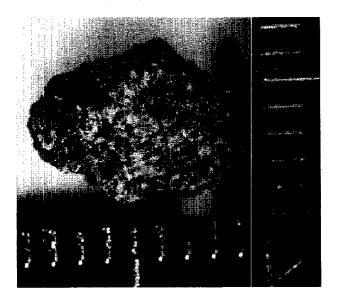
## 9 particles, 2.57 grams

Coherence: Tough to friable Shape: Angular to rounded Color: Blue gray Mineralogy: 80-90% plagioclase, cleavage of plagioclase visible, 10% gray mineral (orthopyroxene?) Remarks: Occasional white clast in blue gray matrix. Two particles have glass lined zap pits Photo Number: S-73-21869



## 72704,1 Basalt 1 particle, 0.25 grums

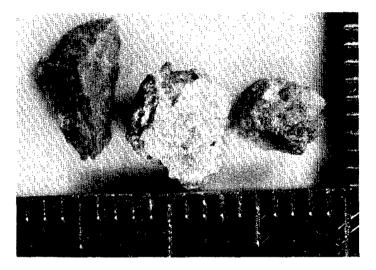
Coherence: Tough Shape: Angular Surface: Fresh Color: Brownish gray Mineralogy: 40% plagioclase (1 mm), 40% light brown pyroxene (1 mm), 10% opaque and 10% light green olivine (2 mm) Remarks: Olivine occurs as microphenocrysts Photo Number: S-73-21890



100


## Anorthosite 3 particles, 0.36 grams

Coherence: Tough Shape: Angular Surface: 10% dirt covered Color: White Mineralogy: 100% plagioclase Remarks: Grain size 1-2 mm. One particle translucent, one particle cloudy, one particle chalky. Photo Number: S-73-21889




72704,3 Breccia 4 particles, 1.25 grams

Coherence: Tough Shape: Three angular Color: Blue gray Mineralogy: 80% plagioclase, 20% gray mineral (glass?) Remarks: Annealed textures. Few vugs, one zap on rounded particle. Photo Numbers: S-73-21888 (large two) S-73-21887 (small two)



#### Breccia 3 particles, 0.39 grams


Coherence: Delicate Shape: Irregular Color: Dark gray Mineralogy: 90% vesicular glass, 10% white clasts (0.5 mm) Remarks: Similar to agglutinates Photo Number: S-73-21886



#### 72704,5

#### Feldspathic Breccias 6 particles, 1.57 grams


Coherence: Tough annealed, possibly hornfelsic texture Shape: Angular to subrounded Color: Light tan to gray Mineralogy: 80% plagioclase, 20% gray mineral (orthopyroxene?), 2% opaques Remarks: These particles are all a little different from each other. Two of them may be feldspathic basalt. One particle has a long, wormy vug ∿l cm. Photo Number: S-73-21885



.....

## Anorthositic Breccia 3 particles, 0.72 grams

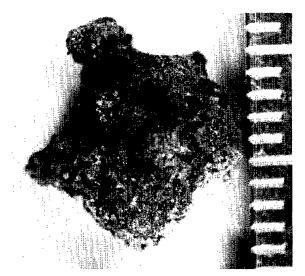
Coherence: Friable Shape: Subangular Color: Light gray Mineralogy: 80-90% plagioclase, 10% gray mineral Remarks: Fine-grained, aphanitic matrix with 10% white clasts (0.5 mm). Photo Number: S-73-21884



#### 73124,1

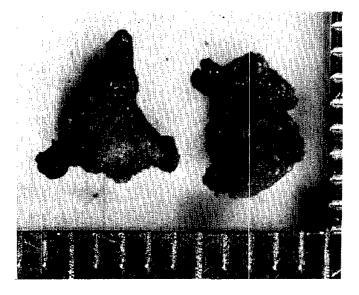
## Vesicular Glass 1 particle, 0.37 grams

Coherence: Tough Shape: Irregular Surface: Smooth on one side Color: Black Mineralogy: Glass Remarks: 30% vesicles - 0.5 - 2 mm diameter Photo Number: S-73-21882



## Agglutinate 2 particles, 0.09 grams

Coherence: Delicate Shape: Irregular Color: Light gray Mineralogy: 90% glass, 10% dirt Remarks: These appear to have originally been one piece Photo Number: S-73-21881



PRELIMINARY DESCRIPTION Not yet dusted, photographed or subdivided

## 73134 9.61 grams

ي معر

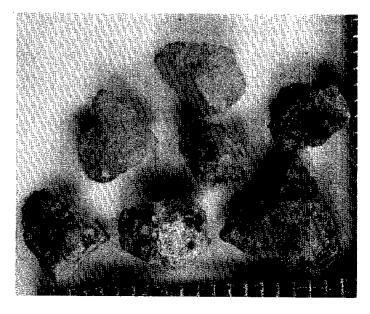
"Lithic fragments heavily dust-coated and some glass."

Feldspathic Breccia 7 particles, 0.23 grams

Coherence: Coherent Shape: Subangular Surface: Often dusty Color: Gray Photo Number: S-73-22209


٠.,

• --



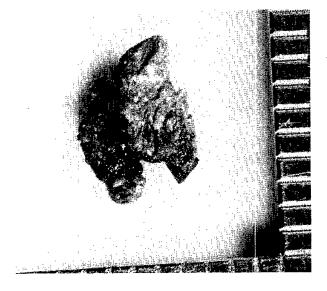
## 73144,2 Feldspathic Breccia 9 particles, 1.16 grams

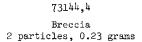
Coherence: Friable to coherent Shape: Angular Surface: Often dusty Color: Pale gray Mineralogy: Highly feldspathic matrix. Mineral clasts plagioclase dominant. A few lithic clasts sugary plagioclase-rich. Photo Number: S-73-22210



## Glass Coating on Microbreccia l particle, 0.06 grams

Coherence: Delicate Shape: Irregular Surface: Glass-smooth vesicular breccia - "dusty" Color: Gray black glass Mineralogy: Glass Remarks: Glass coating on microbreccia Photo Number: S-73-22212





Coherence: Tough Shape: Subangular Surface: Rough or hackly Color: Light gray Mineralogy: (a) Plagioclase-rich matrix, anorthosite clast, one pink spinel (b) Annealed anorthosite fragment Photo Number: S-73-22206



#### Glass 1 particle, 0.28 grams


Coherence: Tough Shape: Angular Surface: Smooth Color: Dark gray Mineralogy: Vein of vesicular black glass in microcrystalline plagioclase-rich breccia including fine-grained clasts of gabbroic anorthosite Photo Number: S-73-22207



# 73144,6

## Feldspathic Breccia 2 particles, 0.44 grams

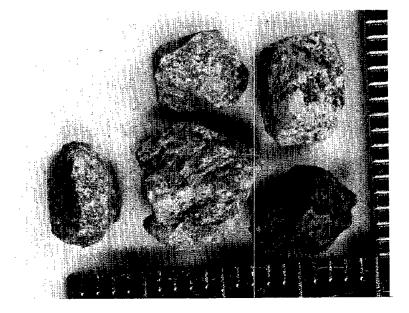
Coherence: Friable to tough Shape: Rounded to subangular Color: Gray Remarks: ~70% plagioclase, ~30% gray clasts Photo Number: S-73-22211



86

Anorthosites 5 particles, 1.16 grams


Coherence: Tough Shape: Angular Surface: Dusty - sugary Color: Pale gray Mineralogy: Plagioclase 90-70%, pale FeMg 10-30%, fine-grained Remarks: Annealed, recrystallized texture Photo Number: S-73-22208



# 73154,1


#### Anorthosite l particle, 0.ll grams

Coherence: Tough Shape: Angular Surface: Dirt on one side Color: Light gray to white Mineralogy: 85% plagioclase, 14% gray pyroxene, 1% light greenish mineral Remarks: Grain size 1-2 mm Photo Number: S-73-21794




#### Breccia 1 particle, 0.09 grams

Coherence: Tough Shape: Subrounded Surface: Dirt adhering Color: Blue gray Mineralogy: Aphanitic matrix with 10% white clasts Photo Number: S-73-21795




## 73154,3 Feldspathic Breccia l particle, 0.11 grams

Coherence: Tough Shape: Rounded Color: Light tan to white Mineralogy: 70% plagioclase, 25% tannish gray mineral, 2% opaques Remarks: Chalky plagioclase Photo Number: S-73-21796



#### Glass 1 particle, 0.47 grams

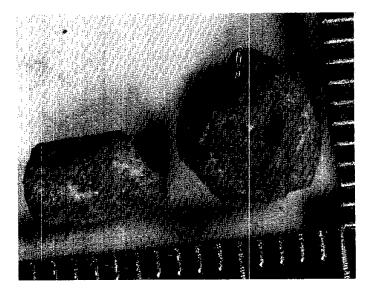
Coherence: Tough Shape: Irregular, vesicular Surface: Shiny Color: Black Mineralogy: All glass Remarks: 2-4 mm diameter, vesicle walls define both sides of this particle. 20% vesicles range in size from 0.5 - 4 mm Photo Number: S-73-21783



#### 73214,2


#### Anorthosite 2 particles, 0.55 grams

Coherence: Tough Shape: Subrounded Surface: 10% dirt covered Color: White Mineralogy: 95% plagloclase, ~5% pink spinel in interstices(?) Remarks: Annealed recrystallized texture Photo Number: S-73-21784



#### Feldspathic Breccia 4 particles, 0.53 grams

Coherence: Tough Shape: Angular to subrounded Color: Blue gray Mineralogy: ~80% plagioclase, 20% gray mineral Remarks: Annealed plagioclase Photo Number: S-73-21785



## 73214,4

#### Feldspathic Breccia 3 particles, 0.73 grams

Coherence: Tough Shape: Subrounded Surface: 10% dirt Color: Tannish white


Mineralogy: 70% plagioclase, 2% opaque, 25% gray pyroxene (orthopyroxene), 3% light greenish mineral (olivine) Remarks: One particle has grain size ~1 mm and ~10% light brown

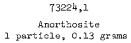
Remarks: One particle has grain size 1 mm and 10% light brown pyroxene, somewhat mottled texture, possible hornfelsic texture Photo Number: S-73-21786



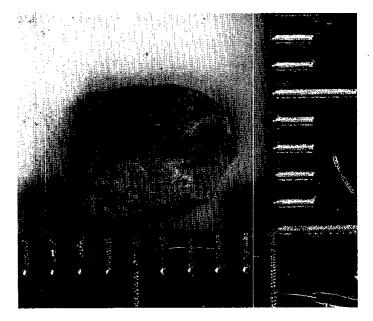
## Breccia l particle, 0.15 grams

Coherence: Friable Shape: Irregular Surface: Dirty Color: Black and white Mineralogy: 70% devitrified black glass and 30% chalky white plagioclase Photo Number: S-73-21787





Coherence: Tough Shape: Subrounded Color: Dull white Mineralogy: 100% plagioclase Remarks: Annealed, fine-grained Photo Number: S-73-21789



#### Feldspathic Breccia 3 particles, 1.0 grams


Coherence: Tough Shape: Angular Surface: 10% coated with white dirt Color: Blue gray Mineralogy: ~80% plagioclase, 20% gray mineral Remarks: One particle has a 0.5 mm bloodied spinel grain. Annealed plagioclase. Photo Number: S-73-21790



#### 73224,3


#### Feldspathic Breccia 2 particles, 0.38 grams

Coherence: Tough Shape: Angular elongate Color: Tannish white Mineralogy: 20% tannish gray pyroxene, 70% plagioclase, 10% light green mineral, 1% opaque Remarks: Greenish mineral has microporphyritic texture. Grain size 0.5 mm with green mineral up to 1 mm Photo Number: S-73-21791



#### Breccia? 1 particle, 0.1 grams

Coherence: Friable
Shape: Rounded
Color: Light brown
Mineralogy: 50% light brown glass or pyroxene, 20% white plagioclase
and 30% gray mineral (or matrix)
Photo Number: S-73-21792



73244,1 Soil Breccia 24 particles, 6.19 grams


Coherence: Soft, very friable Shape: Rounded Surface: Dusty, loose Color: Pale gray, but yellow hue Mineralogy: Highly feldspathic Photo Number: S-73-22193



----

#### Breccia 9 particles, 2.08 grams


Coherence: Coherent Shape: Angular - subangular Surface: Some dusty, some smooth Color: Range in pale gray Mineralogy: Matrix plagioclase-rich. Lithic clasts crushed anorthositic types. Largest fragment has striations on one surface and some adherent glass. One contains pink... spinel. Also differs in being slightly darker in general color. Largest fragment is different from the others. Photo Number: S-73-22194



#### 73244,3


#### Soil Microbreccia l particle, 0.84 grams

Coherence: Friable Shape: Rounded Surface: Sandy loose Color: Gray - brown hue compared with ,1. Remarks: Glass spheres visible, embedded in sample Photo Number: S-73-22195



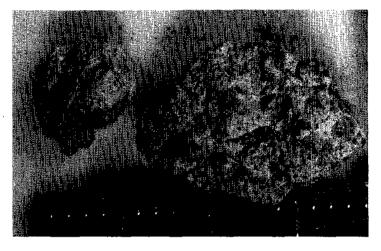
## Feldspathic Breccia 25 particles, 6.71 grams

Coherence: Tough Shape: Angular - subangular Surface: Hackly Color: Pale gray - much same as ,1. Mineralogy: ~70% sugary plagioclase, 30% gray mineral (orthopyroxene?) Remarks: Annealed texture Photo Number: S-73-22196



Crushed Anorthosite 2 particles, 0.97 grams

Coherence: Coherent Shape: Subangular Surface: Knobbly Color: White Mineralogy: Plagioclase > 90% - fine gray Fragments in chalky white matrix Photo Number: S-73-22197

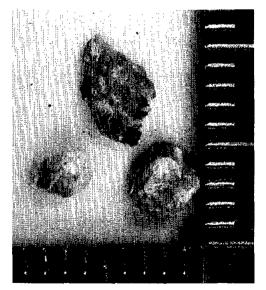


## 73244,6

## Anorthosite 3 particles, 0.08 grams


Coherence: Tough Shape: Angular Surface: Hackly to smooth Color: White Mineralogy: ^90% sugary plagioclase Remarks: Recyrstallized texture Photo Number: S-73-22198

----




## Pale Agglutinate 1 particle, 0.03 grams

Coherence: Delicate Shape: Irregular Sufface: Adherent mineral grains on glass Color: Gray Mineralogy: 50% glass - 50% soil Remarks: Glass bonded feldspathic agglutinate Photo Number: S-73-22199



73244,8 Glass 3 particles, 0.49 grams

Coherence: Tough Shape: Angular Surface: Vitreous Color: Brown gray Mineralogy: One is a glass seam, one partially devitrified, other glass coating and vein on soft microbreccia. Photo Number: S-73-22200



# 73244,9 Basalt

## 4 particles, 0.64 grams

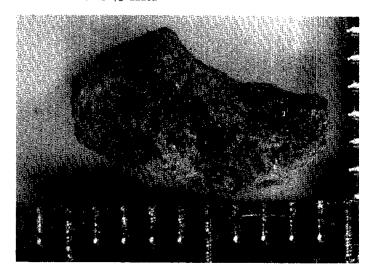
Coherence: Coherent Shape: Angular Surface: Hackly Color: Gray - brown Mineralogy: Plagioclase 30%, pyroxene-cinnamon 60%, opaques 10% Grain size 0.2 mm average Photo Number: S-73-22201



## 73244,10

#### Olivine Rich Basalt 1 particle, 0.31 grams


Coherence: Tough Shape: Blocky Surface: Hackly Color: Gray - green Mineralogy: Olivine - microphenocrysts 2 mm 30%, plagioclase 40%, pyroxene-green brown 25%, opaques 5%. Photo Number: S-73-22202



\_`

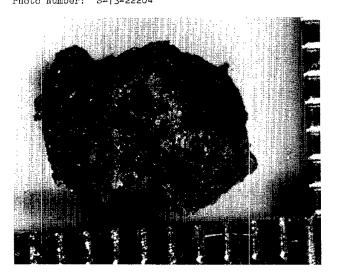
## Olivine - Ilmenite Basalt l particle, 1.06 grams

Coherence: Tough Shape: Subangular Surface: Hackly Color: Dark gray Mineralogy: Olivine green ± 10% phenocrysts in dark finer-grained matrix, ilmenite 30% Photo Number: S-73-22203



## 73244,12 Breccia 1 particle, 0.6 grams


Coherence: Tough Shape: Irregular Surface: Hackly, metal covered, splashed Color: Dark gray, silvery metallic Mineralogy: Feldspathic soil breccia coated and veined by Fe metal with subordinate yellow phase(?) troilite. Remarks: Unique metal features, splashed and veining structures. Photo Number: S-73-22204



. <del>-</del>-...

## Feldspathic Breccia 12 particles, 2.06 grams

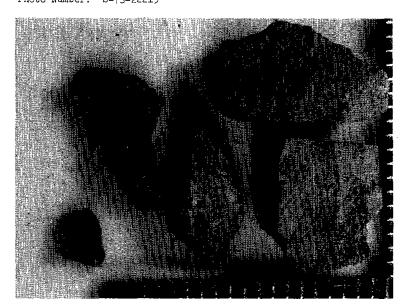
Coherence: Coherent Shape: Subangular Surface: Very dusty Color: Pale gray Mineralogy Plag-rich Photo Number: S-73-22214



#### 73264,2


# Fine-grained, recrystallized metaclastic 5 particles, 2.03 grams

Coherence: Tough Shape: Angular Surface: 1/2 very dusty Color: Two types, one aphanitic - gray, other sugary texture, paler gray yellow hue. Mineralogy: Gray type plagioclase-pyroxene; pale gray type plagioclase or pyroxene, slightly coarser grain size. Remarks: Non-vesicular, highly recrystallized. Photo Number: S-73-22215



## Vesicular Recrystallized Metaclastic 3 particles, 0.52 grams

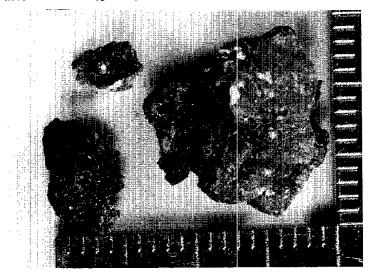
Coherence: Tough Shape: Subangular Surface: Fine hackly Color: Gray Mineralogy: ~70% plagioclase, and 30% interstitial colorless pyroxene (orthopyroxene?) Remarks: 5% vesicles Photo Number: S-73-22216



## 73264,4

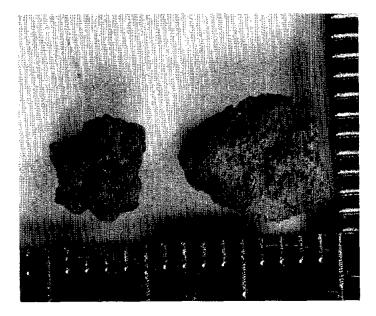
## Agglutinated Breccia 3 particles, 0.97 grams

Coherence: Friable Shape: Irregular Surface: Glass coated Color: Glass dark gray, yellowish tint in places Mineralogy: Breccia pale gray friable feldspathic soil breccia with feldspathic clasts dominant Remarks: Fresh surfaces on glass, vesicular and blistery, flows into cracks in microbreccia. Photo Number: S-73-22217



#### Basalt 2 particles, 0.52 grams

Coherence: Tough Shape: Rounded Surface: Dusty Color: Gray Mineralogy: Cinnamon pyroxene, plagioclase and ilmenite visible but dust obscures details Remarks: Small vugs present. Mare type basalt. Photo Number: S-73-22218




## 73284,1 Breccia 12 particles, 3.31 grams

Coherence: Coherent Shape: Subangular Surface: Dusty Color: Pale gray Mineralogy: Feldspar rich matrix composed of minute mineral fragments,


mineral clasts glassy and chalky feldspar common, pale pyroxene and olivine rare.

Remarks: Largest fragment possibly rare recrystallized microbreccia. Photo Number: S-73-22228



## High Grade Metaclastic 7 particles, 1.56 grams

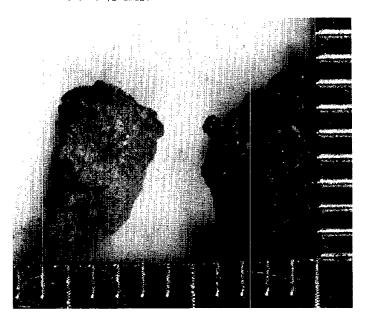
Coherence: Tough Shape: Angular Surface: Dusty - crystalline Color: Medium gray Mineralogy: ~70% fine-grained plagioclase Photo Number: S-73-22229



#### 73284,3

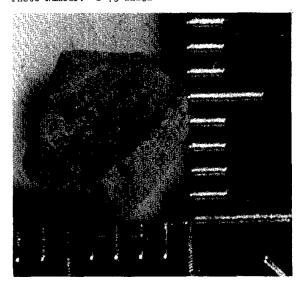
#### Glass Bearing Breccias 2 particles, 0.19 grams

Coherence: Coherent Shape: Irregular Surface: Smooth to rough Color: Pale and medium gray Mineralogy: Microbreccia (of ,1) one with gray glass coating, other with possible seams of glass in microbreccia Photo Number: S-73-22230



## High Grade Metaclastic 1 particle, 0.36 grams


Coherence: Tough Shape: Angular Surface: Crystalline Color: Medium gray Mineralogy: \u00d560% fine-grained plagioclase and \u00d56 gray pyroxene. Several mineral clasts of pale green olivine. Photo Number: S-73-22231



# 73284,5

#### Granulitic Anorthosite 2 particles, 0.42 grams

Coherence: Tough Shape: Subangular Surface: Smooth, dusty Color: Very pale gray Mineralogy: 80% sugary plagioclase. Pyroxene is also present. Remarks: One fragment has a glass lined (colorless) zap pit. Photo Number: S-73-22232



\_

÷. •.

Basalt 1 particle, 0.92 grams

Coherence: Tough Shape: Blocky Surface: Dusty Color: Dark gray Mineralogy: 50% plagicclase, 45% pyroxene (cinnamon color), 5% opaques Photo Number: S-73-22233



PRELIMINARY DESCRIPTION Not yet dusted, photographed or subdivided


## 75124 0.956 grams

- -- - . .

"100% basalt fragments in flat, elongate, subangular to subrounded."

#### Glass Crust 2 particles, 0.27 grams

Coherence: Delicate
Shape: Irregular
Surface: One side is vesicular glass (vesicles ∿1 mm) with zap
pits on it. Other side is glass with attached chalky white
plagioclase.
Color: Black and white
Mineralogy: 80% glass, 20% plagioclase
Photo Number: S-73-21916



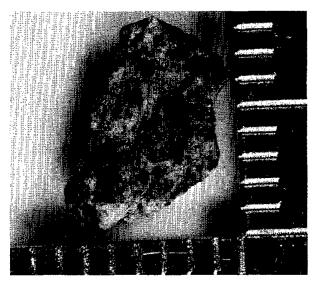
 $\mathbf{x}^{i}$ 

# 76124,1

#### Anorthositic Breccia 1 particle, 0.18 grams


Coherence: Friable Shape: Subrounded Surface: Dirty and with glass splashes Color: White Mineralogy: 80% chalky white plagioclase, 20% light gray patches of plagioclase.

Remarks: Glass lined zap pits, glass splashes and many spall zones. This is a good particle for zap pit studies. Nearly saturated(?). Photo Number: S-73-21960



### Soil Breccia 18 particles, l.l grams

Coherence: Friable Shape: Irregular and rounded Surface: Glass coated Color: Gray Mineralogy: 80% soil, 10% black glass (agglutinated), 10% white clasts Photo Number: S-73-21961



#### Basalt 1 particle, 0.11 grams


Coherence: Tough Shape: Subrounded Surface: 30% adhering dirt Color: Light gray Mineralogy: 50% plagioclase, 40% light brown pyroxene, 10% opaques Remarks: This may be a clast out of a soil matrix breccia. Grain size 2 mm. Photo Number: S-73-21969



20


76134,2 Basalt 1 particle, 0.11 grams

Coherence: Tough Shape: Angular Color: Dark gray Mineralogy: Aphanitic Remarks: Grain size 0.2 mm - appears to be rich in mafic minerals Photo Number: S-73-21971



Breccia 3 particles, 1.37 grams

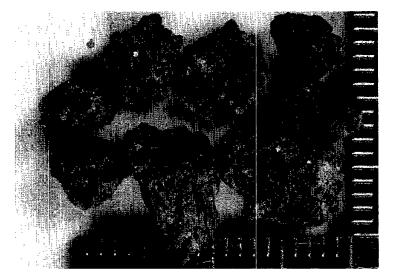
Coherence: Tough
Shape: Angular
Surface: One particle has thick coat of vesicular black glass on
 one side.
Color: Gray
Mineralogy: 80% gray matrix, 20% white clasts
Remarks: One blood red (\0.5 mm) spinel grain. Similar to Van Serg
 breccia.
Photo Number: S-73-21972



#### 76134,4

#### Vesicular Norite 8 particles, 1.42 grams


Coherence: Tough Shape: Blocky to subrounded Surface: Dirt in vesicles Color: White Mineralogy: 2% opaques, 60% plagioclase (light gray to chalky white), 38% light greenish yellow mineral (orthopyroxene?) Remarks: Four of these eight have up to 40% vesicular cavities by volume. These are the most unusual particles, all very similar to each other. They must be reworked material because they have many vesicles as well as mottled appearance. Similar to 76135. Photo Number: S-73-21970



## 108

Soil Breccias 6 particles, 0.54 grams


Coherence: Friable Shape: Rounded Color: Gray Mineralogy: Aphanitic matrix with white clasts Remarks: Small black spheres visible in matrix Photo Number: S-73-22625



### 76224,2 Agglutinate

Agglutinate 4 particles, 0.25 grams

Coherence: Delicate Shape: Irregular Color: Dark gray Mineralogy: 80% glass, 20% soil Photo Number: S-73-22626




/- ·

·---.

#### Anorthosite 2 particles, 0.31 grams

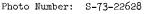
Coherence: Tough Shape: Angular Color: White Mineralogy: 90% plagioclase, 10% gray mineral Remarks: Annealed texture Photo Number: S-73-22627




# 76224,4

Feldspathic Basalt 5 particles, 0.53 grams

Coherence: Tough Shape: Angular Surface: Two particles have original surface with vuggy texture Color: Tannish white Mineralogy: 60% plagioclase, 30% gray mineral, 10% yellowish green mineral Remarks: Grain size less than 0.5 mm. These may be metamorphic rocks.



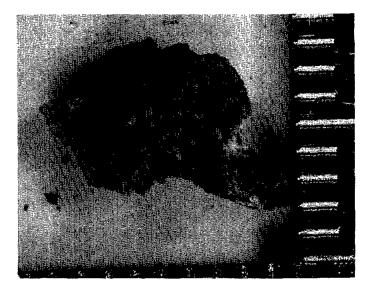


----

### Breccia 1 particle, 0.15 grams

Coherence: Fractured Shape: Irregular, angular Surface: Dirty Color: Tannish white Mineralogy: 80% plagioclase, 20% gray matrix Photo Number: S-73-22629

-



76224,6 Feldspathic Breccia 5 particles, 1.45 grams


Coherence: Tough Shape: Angular to subrounded Color: Blue gray Mineralogy: 80% plagioclase, 20% gray mineral, almost aphanitic Remarks: Annealed texture, may be devitrified plagioclase glass. Photo Number: S-73-22630

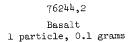


#### Feldspathic Basalt 4 particles, 1.38 grams

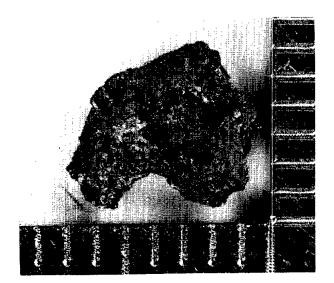
Coherence: Tough Shape: Angular Surface: Two particles have original surface on one side Color: Tannish gray Mineralogy: 60% plagioclase, 35% gray mineral (orthopyroxene?), 5% yellowish green mineral, 2% opaques. Remarks: 10% vesicles (2 mm), 5% vugs (1 mm). Possible hornfelsic texture

Photo Number: S-73-22644





Coherence: Tough Shape: Subrounded Surface: Dirty Color: Gray Mineralogy: 45% plagioclase, 45% light brown pyroxene, 10% opaques Remarks: Mare basalt Photo Number: S-73-22645



#### Soil Breccia 13 particles, 3.01 grams

Coherence: Friable Shape: Rounded and irregular Surface: Three particles have glass coatings, such as agglutinates Color: Light gray Mineralogy: 90% aphanitic soil, 10% black glass Photo Number: S-73-22632



# 76264,2


#### Basalt 4 particles, 0.64 grams

Coherence: Tough Shape: Subrounded Color: Gray Mineralogy: 40% plagioclase, 40% light brown pyroxene, 15% opaques and 5% olivine Remarks: Grain size 0.5 - 2 mm. The finer grain size particles appear to have more mafics. Photo Number: S-73-22633



#### Feldspathic Basalt 7 particles, 1.79 grams


Coherence: Tough
Shape: Angular
Color: Tannish gray
Mineralogy: 60% plagioclase, 30% gray mineral (orthopyroxene?), 8%
yellowish green and 2% opaques.
Remarks: 15% vugs and irregular vesicles with smooth walls. Possible
hornfelsic texture.
Photo Number: S-73-22634



#### 76264,4

#### Feldspathic Breccia 4 particles, 0.53 grans

Coherence: Friable Shape: Subrounded Color: Light gray Mineralogy: 80% light gray matrix with both 1.0% white and 10% black clasts (0.5 mm) Remarks: These were probably all one piece initially. Photo Number: S-73-22635



. ....

Anorthositic Breccia 12 particles, 2.14 grams

Coherence: Tough Shape: Angular to rounded Color: Blue gray to light gray Mineralogy: 70-100% plagioclase, 30% gray mineral (orthopyroxene?) Remarks: Annealed texture Photo Number: S-73-22636




#### PRELIMINARY DESCRIPTION Not yet dusted, photographed or subdivided

76284 10.69 grams

"3% black glass spheres, 6% light gray crystalline fragments, 3% pale green breccia, 85% dark gray breccias."

#### Anorthosite 2 particles, 0.26 grams

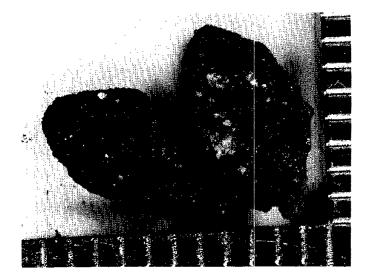
Coherence: Tough Shape: Angular Color: White and gray Mineralogy: 70% large white crystals of plagioclase attached to 30% gray annealed plagioclase mass on one side. 100% plagioclase, grain size approximately 4 mm, possibly single crystal. One small zap pit Photo Number: S-73-21929



#### 76324,2


#### Soil Breccia 2 particles, 0.19 grams

Coherence: Soft and friable Shape: Rounded Surface: 30% glass venier Color: Dark gray Mineralogy: 70% aphanitic gray soil, 20% white plagioclase rich clasts Photo Number: S-73-21923




#### Basalt 2 particles, 0.17 grams

Coherence: Tough Shape: Rounded Color: Gray Mineralogy: 45% plagioclase, 45% light brown pyroxene, 10% opaques. Remarks: Grain size 0.5 mm (mare basalt) Photo Number: S-73-21919



### 76324,4 Feldspathic Basalt 11 particles, 2.06 grams

Coherence: Tough Shape: Angular Color: White to light gray Mineralogy: 70% plagioclase, 25% gray mineral (orthopyroxene?), 5% light yellow green mineral. Remarks: Grain size (~0.5 mm). Some of these may have hornfelsic texture. 5% vesicles. Photo Number: S-73-21926



#### Soil Breccia ∿20 particles, 4.81 grams

Coherence: Very friable Shape: Rounded Surface: Dusty Color: Gray Mineralogy: Feldspar rich (?) Photo Number: S-73-22238



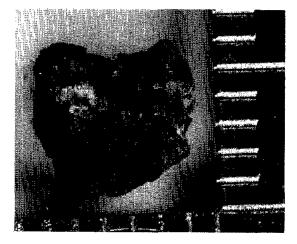
### 74114,2 Breccias 10 particles, 2.17 grams

Coherence: Friable, just coherent Shape: Rounded, subrounded Surface: Dusty Color: Gray, some with brown hue Remarks: These include all more coherent fragments in original sample. All very dusty, but possibly include 1 anorthositic clast, 3 high grade fine-grained metaclastics, 3 slightly indurated microbreccias, and 3 soil clods with surface dimples which may be glass seams. Photo Number: S-73-22239



Breccia - Glass Coated 1 particle, 0.13 grams

Coherence: Coherent Shape: Irregular Surface: Coating glass, dark vesicular Color: Gray black glass Mineralogy: Gray microbreccia, feldspar clasts dominant Photo Number: S-73-22235



### 74124,2

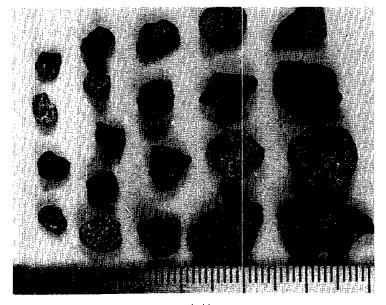
#### Noritic Anorthosite 2 particles, 0.26 grams

Coherence: Tough Shape: Angular, rounded Surface: Dusty Color: Very pale gray, one has dark gray coating Mineralogy: Plagioclase 70-50%, pyroxene 50-30% Remarks: One fragment is coated with fine-grained metaclastic or devitrified glass with many small plagioclase crystals. Photo Number: S-73-22236



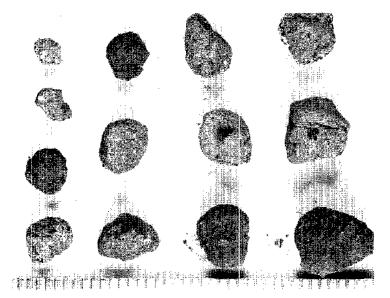
#### Basalt 21 particles, 7.360 grams

Coherence: 5 friable, 16 tough Shape: Angular to subangular Surface: Dirt adhering to surface of all grains Color: Light gray Mineralogy: 45% plagioclase, 45% pyroxene, 5-20% ilmenite Remarks: Few (75%) vugs. Grain size variable (0.2 - 2mm), these basalts also vary in ilmenite content. Photo Number: S-73-19391




### 74244,2 Soil Breccia 13 particles, 2.061 grams

Coherence: Friable Shape: Rounded Color: Light gray Mineralogy: Clasts of plagioclase, pyroxene, and glass - no orange glass visible. Remarks: One particle is half basalt clast Photo Number: S-73-19392



#### Basalt 19 particles, 6.735 grams


Coherence: Tough Shape: Subrounded Surface: Welded dust coatings Color: Gray Mineralogy: Aphanitic Remarks: Some of these may be glass matrix breccias. Photo Number: S-73-19393



### 74244,4


Glass Matrix Breccias 6 particles, 1.083 grams

Coherence: Tough Shape: Subangular Surface: Welded dust coat Color: Gray Remarks: One fragment has half of a basalt fragment Photo Number: S-73-19394




### Glass, Vesicular 5 particles, 1.289 grams

Coherence: Tough Shape: Angular Surface: Freshly broken Color: Black Remarks: Vesicles (50%) ranging in size from 0.1 mm - 3 mm. One particle has feldspar-rich glass. Photo Number: S-73-19395



74244,6 Basalt 6 particles, 1.180 grams

Coherence: Tough Shape: Angular Color: Dark gray Mineralogy: Aphanitic except for 10% olivine phenocrysts (2 mm) Photo Number: S-73-19396



#### Basalt 33 particles, 10.765 grams

Coherence: Coherent

Shape: Angular to subrounded

Surface: Coarsely granular; small irregular cavities are common but do not have euhedral crystals inside them. Exterior surfaces smoother than freshly fractured ones, and darkened by thin coat

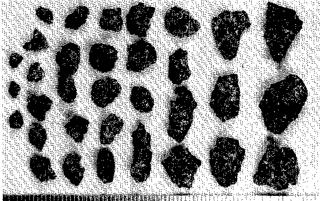
of dust. No glass crysts on zap pits observed.

Color: Pale reddish brown.

Mineralogy: Plagioclase (white) ~35%; pyroxene (cinnamon) 45-50%; opaque (lustrous black) 15-20%.

Remarks: Plagioclase occurs in laths up to 3 mm long; pyroxene and opaques (probably ilmenite) fill interstices and also tend to occur together in clumps, forming a glomeroporphyritic texture. Grain size 1-2 mm.

Photo Number: S-73-19398




#### 75064,2

#### Basalt 1 particle, 0.323 grams

Coherence: Friable to coherent; penetrative fractures could easily cause spalling of small chips. Shape: Subangular, slabby Surface: A few zap pits.


Color: Dark gray

Mineralogy: Very fine-grained rock rich in reddish-brown pyroxene and ilmenite. Plagioclase present but inconspicuous; mode impossible to judge but appears ilmenite-rich. Sparse olivine grains are coarser than average grain-size of groundmass. Surface reflections suggest presence of needles and microporphyritic texture, but this is uncertain. Photo Number: S-73-19399



#### Annealed Plagioclase-Rich Breccias 2 particles, 0.503 grams


Coherence: Tough Shape: Rounded Color: White Mineralogy: 95% plagioclase, 5% gray mineral (orthopyroxene?) Remarks: One side of one particle has 5% broken glass. Photo Number: S-73-19453



#### 75084,2


#### Basalt 42 particles, 13.141 grams

Coherence: Tough Shape: Angular Surface: Fresh Color: Gray Mineralogy: 45% plagioclase, 45% brown pyroxene, 10% opaques. Remarks: Very few vugs. All these are very similar to one another. Average grain size 1-2 mm. Photo Number: S-73-19452




#### Agglutinates 8 particles, 0.960 grams

Coherence: Delicate Shape: Irregular Color: Shiny black glass, dull black breccia Mineralogy: 50% glass, 50% soil breccia Photo Number: S-73-19451



### 75084,4 Breccia 15 particles, 2.552 grams

Coherence: Friable to tough Shape: Subangular, some irregular Color: Gray Mineralogy: Clasts of white in dark gray matrix Remarks: A few particles have black vesicular glass attached to one side. Nine out of 15 of these have black matrix similar to Van Serg breccia. Six out of 15 are soil matrix breccias. Photo Number: S-73-19450



#### Basalt 12 particles, 4.243 grams


Coherence: Tough Shape: Angular to subrounded Color: Gray Mineralogy: Aphanitic - some are approximately 45% plagioclase, 45% pyroxene, 10% orthopyroxene. Remarks: Two particles coated by welded dust and glass. Photo Number: S-73-19449



75084,6


```
Basalt
```

Coherence: Tough Shape: Angular Surface: Fresh Color: Black, sometimes shiny Mineralogy: Aphanitic, possibly ilmenite rich Remarks: Not similar to other basalts of this soil. Photo Number: S-73-19448




### Basalt 1 particle, 0.315 grams

Coherence: Fragile Shape: Angular Surface: Glass coated Color: White and green Mineralogy: Chalky plagioclase coated with multicolored glass. Remarks: One side is coated with green, brown, and clear glass which appears to be melted minerals of this fragment. Photo Number: S-73-19447



### 75114,1 Breccia 1 particle, 0.11 grams


Coherence: Friable Shape: Irregular, marbled Surface: Half glass coated Color: Black and white Mineralogy: 50% gray matrix breccia with white clasts, 50% black glass. Remarks: 1 mm vesicles in gray matrix Photo Number: S-73-21963



2


#### Basalt 5 particles, 1.75 grams

Coherence: Tough Shape: Angular Surface: Freshly broken Color: Light gray Mineralogy: 45% white plagioclase, 45% light brown pyroxene, 10% opaque Remarks: 5% vesicles. Grain size 0.5-1 mm. Photo Number: S-73-21964




75114,3 Basalt 6 particles, 1.78 grams

Coherence: .Tough Shape: Angular Color: Dark gray Mineralogy: 30% plagioclase, 50% pyroxene, 20% opaque Remarks: 5% vugs. Grain size 0.2 - 0.5 mm. The finer grain size appears more mafic. Photo Number: S-73-21965



### 75114,4 Breccia 9 particles, 1.43 grams


Coherence: Tough Shape: Angular to subrounded Surface: 5% thin glass veins Color: Gray Mineralogy: 70% aphanitic gray matrix, 30% white clasts of plagioclase-rich rock types. Photo Number: S-73-21966



### 75114,5

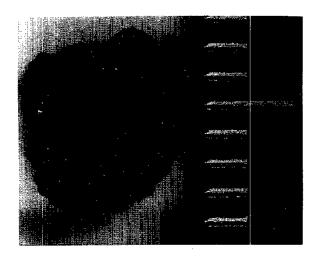
#### Basalt 7 particles, 1.69 grams

Coherence: Tough Shape: Angular Surface: 20% dirt coated, 20% smooth Color: Shiny and dull black Mineralogy: Aphanitic Remarks: Vague texture indicating long needles of some opaque mineral. Devitrified black glass. These may be pieces of the dark mantle, but they are gradational to the basaltic rocks of group 3. Photo Number: S-73-21967



### Basalt l particle, 0.1 grams

Coherence: Tough Shape: Subrounded Color: Light gray Mineralogy: 20% opaque, 40% plagioclase, 40% light brown pyroxene Remarks: 5% vugs. Grain size 0.5 mm. Photo Number: S-73-21917



#### Soil Breccia 2 particles, 0.33 grams

Coherence: Friable Shape: Rounded Color: Light gray Mineralogy: 90% aphanitic matrix, 10% white clasts Photo Number: S-73-21914




### 76034,3 Basalt 1 particle, 0.43 grams

Coherence: Tough Shape: Rounded Surface: Dirty Color: Dark gray Mineralogy: Aphanitic Photo Number: S-73-21930

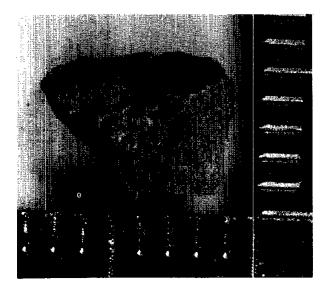
e,

, ----



Norite? 1 particle, 0.15 grams

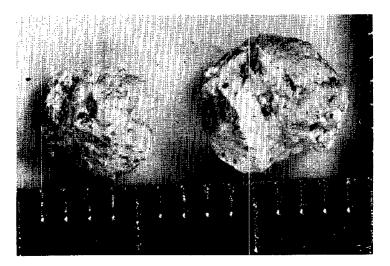
Coherence: Tough Shape: Subrounded Color: White Mineralogy: 5% opaque, 70% white plagioclase, 35% gray pyroxene (orthopyroxene?) Remarks: Annealed texture, such as hornfelsic. Grain size less than 0.5 mm. Photo Number: S-73-21924



### 76034,5


#### Anorthosite 2 particles, 0.23 grams

Coherence: Tough Shape: Angular Color: White Mineralogy: 100% chalky white plagioclase Remarks: Single crystals, but badly shocked Photo Number: S-73-21920



### Anorthosite 3 particles, 0.43 grams


Coherence: Tough Shape: Subrounded Surface: Coated with whitish dust Color: Light gray Mineralogy: 100% plagioclase, possibly some pyroxene mineral Remarks: Annealed texture Photo Number: S-73-21927



### 76324,5 Basalt

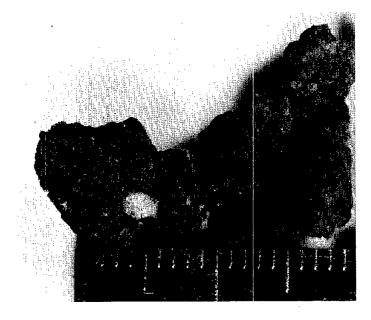
3 particles, 0.44 grams

Coherence: Tough Shape: Subrounded Surface: Zap pits Color: Dark gray Mineralogy: Aphanitic, mafic rich Remarks: These could be devitrified glass Photo Number: S-73-21918




#### Plagioclase Rich Breccia 2 particles, 1.81 grams

Coherence: Tough Shape: Angular Surface: 20% dirt coated Color: Light tan Mineralogy: 70% plagioclase, 25% gray mineral, 5% light brown Remarks: Clasts of plagioclase Photo Number: S-73-21922




### 76324,7 Glass 1 particle, 0.08 grams

Coherence: Delicate Shape: Rounded Surface: Glass coated Color: Black Mineralogy: 90% glass, 10% plagioclase Photo Number: S-73-21912



Anorthositic Breccia 9 particles, 1.29 grams

Coherence: Tough Shape: Angular to subrounded Color: Light gray Mineralogy: 70% plagioclase, 30% gray mineral or glass Remarks: Annealed texture Photo Number: S-73-21921



# 76324,9


#### Feldspathic Breccia 22 particles, 3.13 grams

Coherence: Tough Shape: Subrounded to angular Color: Blue gray to gray Mineralogy: 70% plagioclase, 30% blue gray mineral or glass Remarks: Annealed texture Photo Number: S-73-21915




### Feldspathic Breccia 9 particles, 1.93 grams

Coherence: Somewhat friable Shape: Angular to subrounded Color: Light tan Mineralogy: 70% plagioclase, 25% light gray mineral (orthopyroxene?), 5% brown mineral Remarks: Not annealed - grain boundaries still visible Photo Number: S-73-21925



### 76504,1 Agglutinate 9 particles, 0.36 grams

Coherence: Delicate Shape: Irregular Color: Black Mineralogy: 80% glass, 20% soil particles Photo Number: S-73-22615



. -- ,


#### Soil Breccias 18 particles, 2.02 grams

Coherence: Friable
Shape: Rounded and irregular
Surface: Half of these particles are glass coated with glass
similar to that of agglutinates.
Color: Dark gray
Mineralogy: 80% soil, 20% glass
Remarks: Similar to 76506
Photo Number: S-73-22616



### 76504,3 Anorthosite 8 particles, 0.37 grams

Coherence: Soft Shape: Angular Color: Chalky white Mineralogy: 100% plagioclase Remarks; Highly shocked Photo Number: S-73-22617



#### Basalt

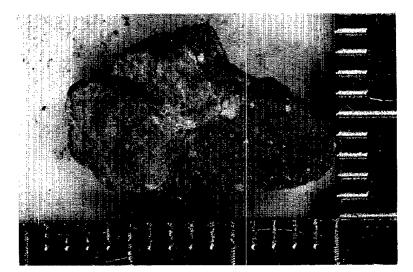
### 7 particles, 1.17 grams

Coherence: Tough Shape: Subrounded Surface: Dirty Color: Gray Mineralogy: 45% plagioclase, 45% light brown pyroxene, 10% opaque Remarks: Mottled, possibly clasts from breccias Photo Number: S-73-22618



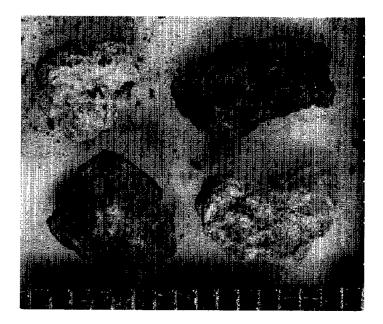
### 76504,5 Soil Breccia with Anorthositic Clast l particle, 0.42 grams

Coherence: Friable Shape: Angular Color: Gray Mineralogy: 50% anorthositic breccia as clast in soil matrix Remarks: Clast is all plagioclase, annealed texture Photo Number: S-73-22619



#### Feldspathic Breccia 4 particles, 0.59 grams


Coherence: Friable Shape: Angular to subrounded Color: White Mineralogy: 80% plagioclase, 10% gray mineral, 10% yellow green mineral. Remarks: Each particle is somewhat different texture Photo Number: S-73-22620



#### 76504,7


Feldspathic Breccia 2 particles, 0.39 grams

Coherence: Tough Shape: Angular Surface: Dirty Color: Tannish white Mineralogy: 60% plagioclase, 30% gray mineral (orthopyroxene), 10% yellow green mineral Remarks: Grain size is 0.5 mm. Possible hornfelsic texture. 5% vesicles. Photo Number: S-73-22621



#### Breccia 6 particles, 1.75 grams

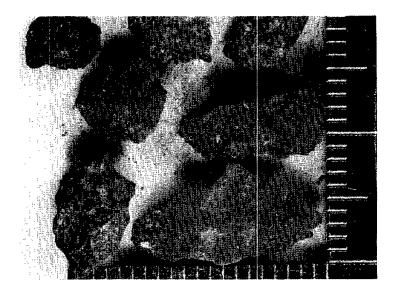
Coherence: Tough Shape: Subangular Surface: Dirty Color: Dark gray to blue gray Mineralogy: 80% plagioclase, 20% glass Remarks: Annealed texture Photo Number: S-73-22622



#### 76504,9

### Feldspathic Breccia 7 particles, 1.95 grams

Coherence: Tough Shape: Subrounded to angular Surface: Dirty Color: Tannish white Mineralogy: 80% plagioclase, 20% gray mineral or glass Remarks: Each particle different from the other. Some have highly annealed texture Photo Number: S-73-22623



. -- 、

#### Breccia l particle, 0.55 grams

1000

~ ···.

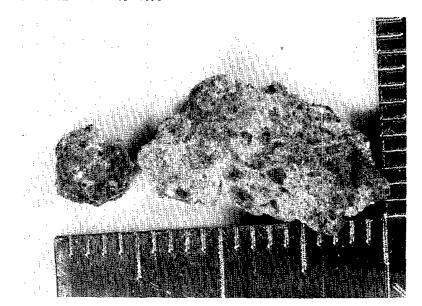
Coherence: Friable Shape: Rounded Surface: Little droplets of black glass on all sides ~10% surface Color: Dark gray Mineralogy: 10% clasts (white) in dark aphanitic matrix Photo Number: S-73-22592



# 77514,2 eldspathic Brecci


Feldspathic Breccia 2 particles, 0.65 grams

Coherence: Tough Shape: Angular to subrounded Surface: One side original surface (rounded) Color: White Mineralogy: 60% chalky white plagioclase matrix with 10% yellowish green mineral, 10% large plagioclase and 20% large (1-2 mm) gray mineral. Photo Number: S-73-22593



# Anorthosite 2 particles, 1.38 grams


Coherence: Tough Shape: Angular Surface: Zap pits Color: Light blue gray Mineralogy: 85% plagioclase, 15% orthopyroxene, 1% olivine Remarks: Annealed texture, grain size ~0.5 mm Photo Number: S-73-22638



Feldspathic Breccia 1 particle, 0.08 grams


Coherence: Friable Shape: Angular Color: Chalky white Mineralogy: 100% plagioclase Remarks: Shocked Photo Number: S-73-22639

.---




77534,3 Breccia 2 particles, 0.37 grams

Coherence: Delicate to tough Shape: Irregular Surface: Glass coated Color: Black Mineralogy: 70% dark gray matrix with abundant 30% white clasts Remarks: Vesicular glass coat Photo Number: S-73-22640



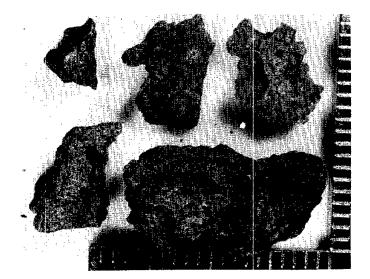
### Basalt 6 particles, 0.23 grams

Coherence: Fractured Shape: Angular Color: Light gray Mineralogy: 20% opaque, 40% plagioclase, 40% light brown pyroxene Photo Number: S-73-22641




# 77534,5 Feldspathic Breccia 5 particles, 2.28 grams

Coherence: Tough
Shape: Angular
Surface: Dirt on exterior surface
Color: Tannish white
Mineralogy: 70% plagioclase, 5% opaque, 25% gray mineral (orthopyroxene?)
Remarks: 10% vesicles (1 mm with smooth interior walls). One particle
 has clast contain large (2 mm) plagioclase crystals. This may be a
 metamorphic rock.
Photo Number: S-73-22642



# 78124,1 Soil Breccia 11 particles, 2.06 grams


Coherence: Very friable Shape: Rounded Color: Gray Mineralogy: 100% soil with few clasts Photo Number: S-73-22595



# 78124,2


# Agglutinated Soil 3 particles, 0.71 grams

Coherence: Delicate Shape: Irregular Color: Gray Mineralogy: 50% glass and 50% soil finely intermixed in many layers Remarks: 30% cavities, irregular. The glass is vesicular and has shiny surface Photo Number: S-73-22596




### Basalt 1 particle, 0.94 grams

Coherence: Tough Shape: Subrounded Surface: Dirty Color: Gray Mineralogy: 45% plagioclase, 45% light brown pyroxene, 10% opaque Remarks: Grain size 0.5 - 1 mm Photo number: S-73-22597



78224,1 Agglutinate 5 particles, 0.46 grams


Coherence: Delicate Shape: Irregular Color: Dark gray to black Mineralogy: Shiny 50% black glass, 50% soil Remarks: 30% irregular cavities Photo Number: S-73-22611



## 78224,2 Soil Breccias 4 particles, 0.53 grams

Coherence: Very friable Shape: Rounded Color: Gray Mineralogy: Aphanitic, few white mineral patches Photo Number: S-73-22612


~



# 78224,3

Basalt 2 particles, 0.33 grams

Coherence: Tough Shape: Rounded Surface: Dirty Color: Gray Mineralogy: 45% plagioclase, 45% light brown pyroxene, 10% opaque Remarks: Grain size less than 0.2 mm Photo Number: S-73-22613



### Troctolite 2 particles, 0.37 grams


Coherence: Coherent, but fractured Shape: Angular Color: White Mineralogy: 40% polygonized yellowish olivine, 60% grayish white plagioclase. Remarks: Grain size 3 mm Fhoto Number: S-73-22608



### 78234,2

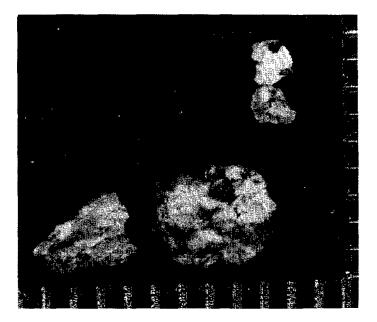
### Feldspathic Breccia 2 partiéles, 0.3 grams

Coherence: Tough Shape: Rounded Surface: Coated with glass and dirt vanier except for spall zone Color: Dark gray Mineralogy: 80% plagioclase, 20% gray mineral (orthopyroxene?) Photo Number: S-73-22609




# Anorthositic Breccia 4 particles, 0.1 grams

Coherence: Friable Shape: Angular Surface: 20% glass on surface Color: White Mineralogy: 80% chalky white plagioclase, 20% clear glass interlaced throughout Remarks: Shock vitrified Photo Number: S-73-22599




## 78424,2 Breccia 3 particles, 0.59 grams

Coherence: Friable Shape: Subrounded Surface: Black glass on one particle Color: Dark gray Mineralogy: 20% white clasts in 80% aphanitic soil. Well lithified but not melted. Vague. Slickenside. Photo Number: S-73-22600



### Glass Matrix Breccia 3 particles, 1.11 grams


Coherence: Tough Shape: Angular Color: Dark gray Mineralogy: 30% phenocrysts or xenocrysts of plagioclase in 70% dark gray glassy matrix (aphanitic) Remarks: This may be an unusual basalt Photo Number: S-73-22601



# 78444,1

### Soil Breccia 2 particles, 0.55 grams

Coherence: Friable Shape: Rounded Surface: One particle has thin venier of black shiny glass Color: Gray Mineralogy: 10% white clasts, 90% aphanitic soil Photo Number: S-73-22603




# Agglutinate 1 particle, 0.18 grams

Coherence: Delicate Shape: Irregular Color: Black Mineralogy: 50% shiny black glass and 50% soil Remarks: Glass cuts soil clods Photo Number: S-73-22604

**5**2

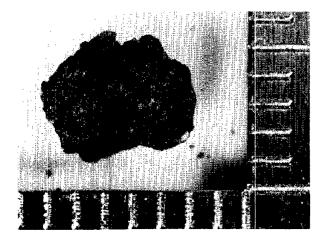
 $\sim$ 



# 151

### Feldspathic Breccia 1 particle, 0.11 grams


Coherence: Tough Shape: Subrounded Color: Light blue gray Mineralogy: 100% devitrified plagioclase rich glass Remarks: Aphanitic Photo Number: S-73-22605



# 78444,4 Basalt

Basalt 1 particle, 0.2 grams

Coherence: Tough Shape: Rounded Surface: 20% dirt covered Color: Light gray Mineralogy: 45% plagioclase, 45% light honey brown pyroxene, 10% opaque Remarks: Grain size ~1 mm Photo Number: S-73-22606



# PRELIMINARY DESCRIPTION Not yet dusted, photographed or subdivided

78464 1.303 grams

2 cindery black glass fragments 6 dark gray breccia fragments with white clasts


-

;

•


### Feldspathic Breccia 1 particle, 0.12 grams

Coherence: Coherent Shape: Angular Color: White Mineralogy: 70% chalky white matrix with 30% gray mineral (orthopyroxene?) clasts, possibly all plagioclase Remarks: Fractured Photo Number: S-73-23444




## 78484,2 Breccia 1 particle, 0.2 grams

Coherence: Tough Shape: Irregular Surface: One side coated with vesicular black glass Color: Gray Mineralogy: 70% aphanitic gray matrix, 20% white clasts, 10% glass clasts of multicolors Photo Number: S-73-23445



### Anorthositic Breccia 4 particles, 0.920 grams


Coherence: Tough to friable Shape: Angular Surface: Dirty, one particle has black glass on one side Color: White Mineralogy: 100% plagioclase Remarks: Annealed and shocked textures Photo Number: S-73-23420



## 78504,2


# Feldspathic Glass 3 particles, 0.330 grams

Coherence: Tough Shape: Angular Color: Light gray Mineralogy: ~80% plagioclase, 20% orthopyroxene - devitrified glass Remarks: Two zap pits and plagioclase microlites(?) Photo Number: S-73-23421



### Breccias 12 particles, 1.560 grams

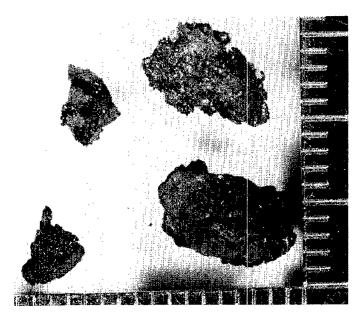
Coherence: Tough to friable Shape: Angular to subrounded Surface: 10% black glass coatings Color: Dark gray Mineralogy: 70% dark gray matrix with 30% white clasts Remarks: Variety of breccia textures. Some may be mature soil breccias that have been lithified. Photo Number: S-73-23422



## 78504,4

# Agglutinates 4 particles, 0.350 grams


Coherence: Delicate Shape: Irregular Color: Dark gray Mineralogy: 50% black glass, 50% soil breccia Photo Number: S-73-23423



---


### Black Glass 4 particles, 0.560 grams

Coherence: Tough Shape: Blocky and vesicular Color: Black Mineralogy: 90% glass, 10% vesicles Remarks: Vesicles 0.5 to 1.0 mm. Dirt in vesicles. Two particles appear devitrified Photo Number: S-73-23424



## 78504,6 Soil Breccias 13 particles, 1.530 grams

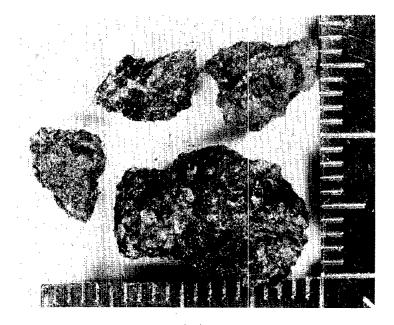
Coherence: Very friable Shape: Rounded Color: Light gray Mineralogy: 90% aphanitic soil, 5% white plagioclase, 5% dark glass spheres Photo Number: S-73-23425



....


### Basalt 4 particles, 1.930 grams

Coherence: Friable to coherent Shape: Angular Color: Light gray Mineralogy: 45% plagioclase, 45% light brown pyroxene, 10% opaque Remarks: Grain size 1 - 2 mm. Photo Number: S-73-23426




78504,8 Basalt 14 particles, 1.930 grams

Coherence: Tough Shape: Angular to subrounded Surface: 20% dirty Color: Light gray Mineralogy: 35% plagioclase, 50% light brown pyroxene, 5% olivine, 10% opaques Remarks: Grain size 0.5 mm. Not all grains have olivine Photo Number: S-73-23427



### Basalt 20 particles, 3.150 grams


Coherence: Tough Shape: Angular to subrounded Surface: 50% of surface has adhering dirt Color: Dark gray Mineralogy: Aphanitic - some particles possibly ilmenite-rich Remarks: 5% vugs - no vesicles. Some of these particles may just be devitrified black glass Photo Number: S-73-23428



#### 78504,10

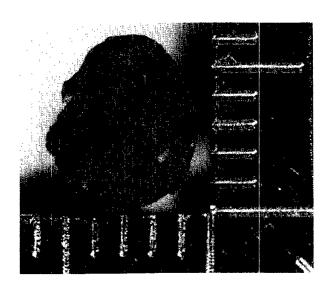
### Breccias 5 particles, 5.240 grams

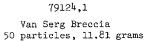
Coherence: Friable to coherent Shape: Irregular to angular Color: Gray Mineralogy: Mostly dark minerals - not feldspathic Remarks: Five different types of breccias - not soil or dark matrix type Photo Number: S-73-23429




### Soil Breccia with Norite Clast 1 particle, 1.020 grams

Coherence: Friable Shape: Rounded Mineralogy: \080% soil matrix, 20% clasts of 80% plagioclase, 20% gray mineral Remarks: Broken corner reveals clast which may make up majority of breccia. Grain size 1-2 mm. Photo Number: S-73-23430






Coherence: Tough Shape: Angular Color: Black Mineralogy: 90% aphanitic black matrix with 8% white clasts (1 mm) and 2% red glass clasts Remarks: All alide, this rock breaks into slabby plates Photo Number: S-73-25428



# Vesicular Glass 5 particles, 0.80 grams

Coherence: Delicate Shape: Irregular Color: Black (transparent edges are deep reddish) Mineralogy: 90% glass, 10% Van Serg breccia Remarks: 20% vesicles (all sizes) Photo Number: S-73-25429



~


### Feldspathic Basalt 1 particle, 0.13 grams

Coherence: Tough Shape: Subangular. Surface: Dirty Color: Tannish white Mineralogy: 80% plagioclase, 20% gray mineral Remarks: Annealed or metamorphic texture Photo Number: S-73-25430




79124,4 Basalt 1 particle, 0.13 grams

Coherence: Tough Shape: Angular Color: Dark gray Mineralogy: Aphanitic Remarks: Shiny laths of some unknown mineral Photo Number: S-73-25431



### Glass 1 particle, 0.14 grams


Coherence: Friable surface Shape: Irregular - fluted Surface: Coated with black cindery material Color: Very black Remarks: 10% vesicles visible on broken end. This may be a volcanic cinder of the elusive dark mantle ! Photo Number: S-73-23447



# 79224,2

### Basalt 4 particles, 0.21 grams

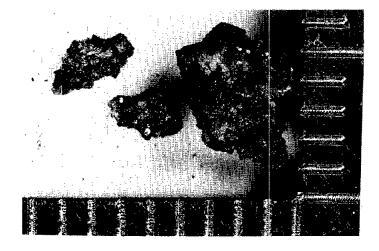
Coherence: Friable Shape: Angular Surface: Hackly Color: Light gray Mineralogy: 60% chalky plagioclase, 20% opaque, 20% brown pyroxene Remarks: Grain size 1 mm Photo Number: S-73-23448



### Basalt

# 3 particles, 0.08 grams


Coherence: Tough Shape: Angular Surface: Hackly Color: Light gray Mineralogy: 45% plagioclase, 45% brown pyroxene, 10% opaque Remarks: Texture equigranular. Grain size 2 mm Photo Number: S-73-23449



# 79224,4


### Basalt 7 particles, 2.43 grams

Coherence: Tough Shape: Subangular Color: Gray Mineralogy: 45% plagioclase, 45% brown pyroxene, 10% opaque Remarks: Grain size to 0.5 mm. Aphanitic. Photo Number: S-73-23450



### Soil Breccia 2 particles, 0.23 grams

Coherence: Very friable Shape: Rounded Color: Dark gray Mineralogy: Aphanitic Remarks: One particle has basalt clasts as ,2. Very dark soil. Photo Number: S-73-23451



# 79224,6

### Breccia 2 particles, 0.31 grams


Coherence: Tough Shape: Subangular Color: Dark gray Mineralogy: 10% white clasts in 90% dark aphanitic matrix Photo Number: S-73-23452

<u>~</u>~.

2.


^

~~




### Breccia 2 particles, 0.23 grams

Coherence: Friable Shape: Rounded Color: Black Mineralogy: 100% aphanitic soil Remarks: If there is a dark mantle - this is it! Photo Number: S-73-23453




## 79224,8 Glass 4 particles, 0.71 grams

Coherence: Tough but fractured Shape: Angular Color: Black to very dark green Mineralogy: 50% vesicular black glass, 50% dense dark green Photo Number: S-73-23454



# Breccia 3 particles, 0.76 grams

Coherence: Tough Shape: Irregular Color: Dark gray Mineralogy: Aphanitic dark glassy matrix, possible devitrified glass Photo Number: S-73-23455




## 79244,1

# Soil Breccias 18 particles, 4.490 grams


Coherence: Very friable Shape: Rounded Surface: Grainy Color: Gray Mineralogy: Aphanitic with 10% white clasts Photo Number: S-73-23467

Α,



#### Breccia 1 particle, 0.090 grams


Coherence: Friable Shape: Irregular Surface: 50% glass coated Color: Dark gray Mineralogy: 80% dark aphanitic soil, with 20% black vesicular glass coating Photo Number: S-73-23468



# 79244,3


### Glass 1 particle, 0.070 grams

Coherence: Tough Shape: Hemispherical Surface: Glossy Color: Black Mineralogy: 100% black glass Remarks: Broken piece of outer and inner walls of a glass bubble, radius ~l cm. Photo Number: S-73-23469




# 79244,4 Basalt 4 particle, 1.340 grams

Coherence: Tough Shape: Angular Surface: Hackly Color: Light gray Mineralogy: 45% plagioclase, 45% light brown pyroxene, 10% opaque Remarks: Grain size 1 mm Photo Number: S-73-23470




# 79244,5 Basalt 5 particles, 0.990 grams

Coherence: Tough Shape: Subrounded Color: Gray Mineralogy: Aphanitic Remarks: No olivine Photo Number: S-73-23471




Basalt l particle, 0.230 grams

Coherence: Tough Shape: Subrounded Color: Gray Mineralogy: 60% plagioclase, 40% pyroxene (gray to brown), no opaques? Remarks: Grain size 0.5 mm Photo Number: S-73-23472



# 79244,7 Breccia 1 particle, 0.090 grams

Coherence: Tough Shape: Angular Color: Dark gray Mineralogy: 30% white clasts in 70% dark matrix Photo Number: S-73-23473



### Norite? 1 particle. 0.690 grams

Coherence: Tough Shape: Rounded Surface: 80% covered with glass and dirt coat Color: Light gray Mineralogy: 60% plagioclase, 20% gray orthopyroxene, 20% light green mineral Remarks: Grain size 1 mm Photo Number: S-73-23474

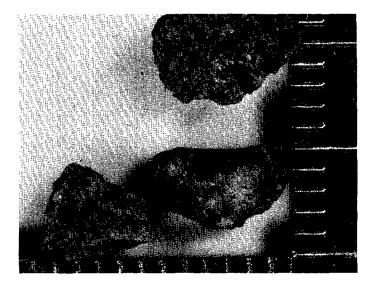


# 79244,9

Anorthosite 3 particles, 0.380 grams


Coherence; Tough Shape: Angular Color: White Mineralogy: 80% plagioclase, 20% grayish green mineral Remarks: Annealed brecciated texture. Grain size ~0.5 mm Photo Number: S-73-23475

Ē,




### Feldspathic Breccia 3 particles, 0.300 grams

Coherence: Delicate Shape: Irregular Color: White Mineralogy: 80-90% chalky white plagioclase, 10% black glass Remarks: Marbled texture Photo Number: S-73-23476



## 79264,1 Basalt 4 particles, 1.97 grams

Coherence: Tough Shape: Subrounded Color: Gray Mineralogy: 45% plagioclase, 45% light to dark brown pyroxene, 10% opaques Remarks: Grain size ~1 mm Photo Number: S-73-23432



#### Basalt 2 particles, 0.29 grams


Coherence: Tough Shape: Subrounded Color: Light gray Mineralogy: 50% plagioclase, 40% pyroxene, 10% opaque Remarks: Grain size 0.5 mm Photo Number: S-73-23433

-----

\$


Ċ,

.




# 79264,3 Basalt 9 particles, 2.33 grams

Coherence: Tough Shape: Rounded Surface: Dirty Color: Gray Mineralogy: 45% plagioclase, 45% pyroxene, 10% opaque Remarks: Grain size aphanitic to 0.5 mm. A few grains have trace of olivine. Photo Number: S-73-23434



### Anorthosite 7 particles, 0.29 grams

Coherence: Tough Shape: Angular Surface: Dirty Color: Light gray Mineralogy: 80% plagioclase, 20% gray mineral Remarks: Annealed brecciated texture Photo Number: S-73-23435




### 79264,5 Anorthosite 1 particle, 0.95 grams

Coherence: Tough
Shape: Angular
Color: Tannish white
Mineralogy: 80% plagioclase, 10% gray pyrokene, 8% light brown
pyrokene, 2% opaques
Remarks: Grain size of plagioclase and opaques is 1-2 mm and pyrokene
is 0.2 mm. Annealed breccia texture.
Photo Number: S-73-23436



### Anorthositic Breccia 1 particle, 0.22 grams

Coherence: Tough
Shape: Subrounded
Color: Tannish white
Mineralogy: 80% plagioclase, 8% gray (orthopyroxene), 8% greenish
 (olivine) and 4% opaque
Remarks: Annealed breccia texture
Photo Number: S-73-23437




٢

z


# 79264,7 Basalt 5 particles, 0.36 grams

Coherence: Tough Shape: Angular Surface: Hackly Color: Light gray Mineralogy: 55% chalky white plagioclase, 25% opaques, 20% pyroxene Photo Number: S-73-23438




### Soil Breccias 6 particles, 0.76 grams

Coherence: Friable to very friable Shape: Rounded Surface: Grainy Color: Light gray Mineralogy: Aphanitic with 10% white clasts Photo Number: S-73-23439



79264,9 Basalt 5 particles, 1.25 grams

Coherence: Tough Shape: Angular to subangular Surface: Dirty Color: Gray Mineralogy: Aphanitic with 15% olivine phenocrysts. Remarks: No vugs Photo Number: S-73-23440



# Glass 7 particles, 0.77 grams

Coherence: Tough Shape: Blocky, one is plate like Surface: Dirty Color: Dark gray Mineralogy: All glass Remarks: Different colors (all dark) Photo Number: S-73-23441

*...* 

2

9

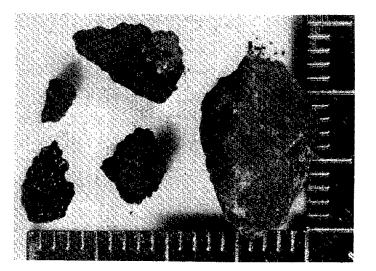
3

, —.




## 79264,11 Breccia 5 particles, 1.29 grams

Coherence: Friable to tough Shape: Subrounded Color: Gray Mineralogy: Variable texture and composition Photo Number: S-73-23442



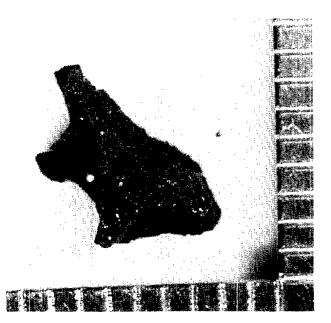
### Basalt 1 particle, 0.12 grams

Coherence: Tough Shape: Rounded Color: Dark gray Mineralogy: 30% plagioclase, 60% pyroxene, 10% opaque Remarks: Grain size less than 0.5 mm Photo Number: S-73-23457



79514,2 Glass 1 particle, 0.09 grams


Coherence: Tough Shape: Irregular Surface: Smooth walls of vesicles Color: Shiny black Mineralogy: All glass Remarks: Large vesicles define walls of particles Photo Number: S-73-23458



· .

### Basalt 2 particles, 0.78 grams

Coherence: Tough Shape: Rounded Color: Gray Mineralogy: 45% plagioclase, 45% pyroxene, 10% opaque Remarks: Grain size ~0.5 mm Photo Number: S-73-23459




# 79514,4

### Anorthosite 1 particle, 0.09 grams

Coherence: Tough Shape: Subangular to subrounded Color: Tannish white Mineralogy: 90% plagioclase, 10% gray mineral Remarks: Zap pits. Annealed texture Photo Number: S-73-23460

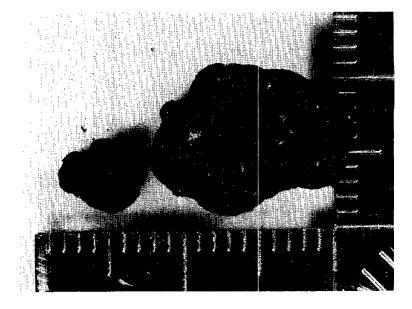
\$,

8



### Soil Breccia 2 particles, 0.93 grams

Coherence: Soft and friable Shape: Rounded Color: Light gray Mineralogy: Aphanitic Remarks: Large particles have glass splashes on surface Photo Number: S-73-23461



# 79514,6 Breccia

# 2 particles, 1.85 grams

Coherence: Tough Shape: Angular to subrounded Color: Gray Mineralogy: Many (~50%) basaltic clasts visible in glass matrix breccia. These two were different from all other and from each other.

Photo Number: S-73-23462



# 79514,7 Breccia 3 particles, 2.5 grams

Coherence: Tough Shape: Subrounded Color: Gray Mineralogy: 15% light clasts in 85% aphanitic dark matrix Remarks: Similar to ,8 and ,9. Photo Number: S-73-23463



79514,8 Van Serg Breccia 8 particles, 2.93 grams

Coherence: Tough Shape: Subrounded Color: Gray Mineralogy: Same as ,7 and ,9 Photo Number: S-73-23464


\_\_\_\_\_

~~



# Van Serg Breccia 18 particles, 2.69 grams

Coherence: Tough Shape: Subrounded Color: Gray Mineralogy: Same as ,7 and ,8 Photo Number: S-73-23465



. .