# **10045** Ilmenite Basalt (low K) 185 grams



*Figure 1: Photo of 10045,19 showing large vesicles and small micrometeorite craters on rounded surface. Scale about 4 cm. NASA S75-31805.* 

#### **Introduction**

Lunar sample 10045 is an ophitic, low-K, ilmenite basalt. A portion of the surface of 10045 is rounded and covered with micrometeorite craters (figure 1). It was immediately apparent that part of this sample was exposed and part was buried and protected by the regolith (LSPET 1969). However, the exact sample collection site is unknown.

The crystallization age of 10045 has been determined as  $\sim$ 3.8 b.y., with about 110 m.y. exposure to cosmic rays.

#### **Petrography**

Schmitt et al. (1970) termed 10045 a "fine-grained, vuggy to vesicular, ophitic olivine basalt." James and Jackson (1970) also described it as a "fine grained ophitic basalt". McGee et al. (1977) described 10045 as a "fine-grained, porphyritic, subophitic basalt (figures 2 and 3) characterized by subhedral pyroxene phenocrysts (0.8-1.3 mm) and several rounded olivine phenocrysts (0.8mm) intergrown with plagioclase, anhedral pyroxene crystals (0.45-0.6 mm) and ilmenite. Plagioclase occurs as tablets (some bent) and less commonly as anhedral masses (0.1-0.6 mm). Ilmenite



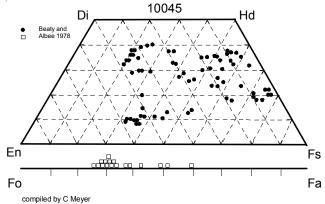
Figure 2: Photomicrograph of thin section of 10045. Scale about 1 cm. Note olivine megacryst in center right. NASA S69-59317.

Mineralogical Mode for 10045										
_	Beaty and Albee 1978	Brown et al. 1970	McGee et al. 1977	Simpson and Bowie 1970						
Olivine	3.5	3.1	3							
Pyroxene	45	53.2	53 - 61							
Plagioclase	33	26.9	27							
Ilmenite	13.5	11.3	7 - 11	9.66						
Glass	0.7									
silica	3.1	1.8	2							
troilite	0.3	1.3	tr. – 1	0.132						
phosphate	0.07									
iron				0.028						



*Figure 3: Photomicrographs of thin section* 10045,17 (top: plane-polarized, middle: crossed Nicols, bottom: reflected light). Scale is 2.5 mm. NASA # S79-27078, 27079, 27080.

occurs as rounded laths (0.2-0.8 mm) and as blocky irregular shapes with sieve texture. The mesostasis includes cristobalite, irregular pore space and troilite with blebs of metallic iron.



*Figure 4: Composition of olivine and pyroxene from 10045 (from Beatty and Albee 1978).* 

## **Mineralogy**

**Olivine:** Agrell et al. (1970) noted that there were up to 5% phenocrysts of olivine enclosed and often "jacketed" by clinopyroxene in 10045. Brown et al. (1970) noted that it was unusual for a rock to contain both Mg-rich olivine and silica.

*Pyroxene:* Pyroxenes in 10045 zone to be iron rich (Brown et al. 1970, Beaty and Albee 1978, figure 4).

**Plagioclase:** Keil et al. (1970) reported the average plagioclase as  $An_{91}Ab_{8.4}Or_{0.3}$ .

*Ilmenite:* Brown et al. (1970) reported exsolution of armaloclite within ilmenite grains. Simpson and Bowie (1970) reported ilmenite analyses.

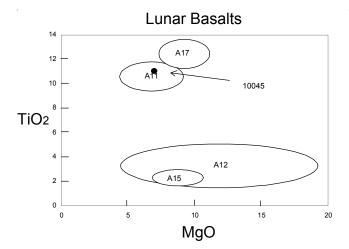
*Chromite:* Simpson and Bowie (1970) reported titanium-chromite analyses.

*Cristobalite:* Silica grains have a mosaic texture due to inversion from high-cristobalite (Brown et al. 1970).

*Apatite:* Keil et al. (1970) reported apatite, but could not get a good analysis.

**K-spar:** Keil et al. (1970) reported analysis of potassium feldspar in 10045 ( $Or_{92}Ab_{35}An_{43}$ ).

*Metal:* Simpson and Bowie (1970) reported native copper as well as native iron in troilite. They found Co but no Ni in the iron.



*Figure 5: Composition of 10045 compared with that of other Apollo lunar samples.* 

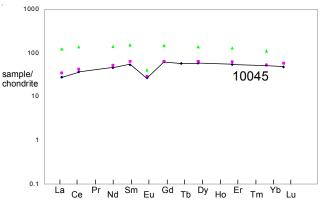


Figure 6: Normalized rare-earth-element composition for low-K basalt 10045 (the line) compared with that of low-K basalt 10020 and high-K basalt 10049 (the dots) (data from Wiesmann et al. 1975).

## **Chemistry**

The chemical composition was determined during preliminary examination (LSPET 1969) and by Compston et al. (1970), Wakita et al. (1970), Agrell et al. (1970) and Haskin et al. (1970) (table 1 and figures 5 and 6). It is typical of the low-K variety of Apollo 11 basalt.

### Radiogenic age dating

Geiss et al. (1977) reported an intermediate temperature plateau for Ar release at  $3.75 \pm 0.03$  b.y.

### Cosmogenic isotopes and exposure ages

Eberhardt et al. (1970) calculated an exposure age for 10045 of 110 m.y. from the data by Pepin et al. (1970). Guggisberg et al. (1979) reported a  ${}^{37}$ Ar/ ${}^{38}$ Ar cosmic ray exposure age of 114 m.y.

### **Other Studies**

Pepin et al. (1970) collected rare gas measurements as a function of outgassing temperature.

Gay et al. (1970) determined the Mossbauer spectra.

Murthy et al. (1970) and Silver (1970) determined the Rb, Sr and U, Th and Pb isotopic systems respectively (*but were unable to determine the age this way*).

#### **Processing**

Apollo 11 samples were originally described and cataloged in 1969 and "re-cataloged" by Kramer et al. (1977). It was featured in the preliminary science report (LSPET 1969).

The largest remaining piece of 10045 is on display in Mexico City (figure 7).

#### List of Photo #s for 10045

S69-45584 - 607	В & W
S69-45658	В & W
S69-46482 - 483	В & W
S69-57237	TS
S69-59305	TS
S69-59322	TS
S69-59327	TS
S69-59830	TS
S69-59832	TS
S69-59317	TS
\$76-26263	TS
S70-48956 - 961	TS
S70-49985 – 988	TS
S75-31796 - 806	color
S76-20458 - 459	,47
S79-27078 - 080	
S89-38940 - 42	display ,19
S94-39615	
S94-39624 - 626	display ,19

 Summary of Age Data for 10045

 Ar/Ar

 Geiss et al. 1977
 3.75 ± 0.03 b.y.

# Table 1. Chemical composition of 10045.

reference weight	LSPE	T69	Compsto	n70	Wakita7 496 mg			Haskin	70		Brown	70	Agrell 7	0	Murthy	70	Beaty78	
SiO2 % TiO2 Al2O3 FeO MnO MgO CaO Na2O	42 8 13 18 0.27 7 10 0.51	(a) (a) (a) (a) (a) (a)	39.04 11.32 9.51 19.4 0.27 7.73 11.28 0.36	(b) (b) (b) (b) (b)	42.6 11.5 10 20.6 0.25 8.4 11.6 0.31	44.1 12 10.2 21.2 0.27 9.8 11.6 0.31		19.2 0.28		(c) (c)			39.6 11.1 9.51 19.12 0.28 8.1 11.07 0.36	(e) (e) (e) (e) (e) (e) (e) (e)			39.83 11.02 10.03 19.27 0.28 7.67 11.13 0.44	(f) (f) (f) (f) (f) (f) (f) (f)
K2O P2O5 S % sum	0.1		0.05 0.1 0.15	(b) (b) (b)	0.055	0.07		0.048		(c)			0.05 0.04 0.14		0.051	(d)	0.04 0.03 0.15	(f) (f) (f)
Sc ppm V	40	(a)	98	(b)	88 93	92 113	(c) (c)	78		(c )								
Cr Co Ni Cu Zn Ga	3500 7 6 4	(a)	2400 23 <20 20 14 3		2730 23	3200 26		2320 16.1 <10 6.2 2.9 4		(c) (c) (c) (c) (c) (c)	4 6	(b) (b) (b)		(e)				
Ge ppb As Se Rb	1.9	(a)	0.62	(b)				0.073 0.8 0.8		(c) (c) (c)		(b)			0.823	(d)		
Sr Y Zr Nb Mo Ru	60 100 700	(a) (a)	138 73 194 14	(b) (b)	270	430	(c )	144			145 (k 85 (k 219 (k 12 (k					(d)		
Rh Pd ppb																		
Ag ppb Cd ppb In ppb								4.9 14		(c) (c)								
Sn ppb Sb ppb								7.2		(c) (c)								
Te ppb Cs ppm	115		10	(b)	270	260	(0)	05				(h)			60.4	(d)		
Ba La Ce Pr	115	(a)	10 16 32 6	(b) (b) (b) (b)	370 7.3	360 6.7		95 6.7 22.5	6.7 22.5	(c) (c) (c)		(b)			69.4	(d)		
Nd Sm Eu Gd Tb Dy			17	(b)	10.1 1.5	9.6 1.4		21 7.94 1.52 12.3 2.11 14.4	21.2 8.9 1.56 14.1 2.16 14.6	(c) (c) (c) (c) (c) (c)								
Ho Er Tm								8.7	10.7	(C)								
Tm Yb Lu Hf Ta W ppb Re ppb Os ppb	1.3	(a)			10.5 1.4 9	9.8 1.5 9	(C)	8.6 1.17 7.7 1.8	8.46 1.17	(c) (c)								
Ir ppb Pt ppb Au ppb Th ppm U ppm <i>technique:</i>	(a) OE	ES, (Ľ	0.4 b) XRF, (c		1.8 AA, (d) ID	1.9 MS, (e) v	(c) ariou		c. Prob	е			Silver 0.869 0.259	<sup>-</sup> 197	0 0.662 0.199	(d) (d)		

Lunar Sample Compendium C Meyer 2011



Figure 7: Display of 10045 in Mexico City.

#### **References for 10045**

Agrell S.O., Scoon J.H., Muir I.D., Long J.V.P., McConnell J.D.C. and Peckett A. (1970) Observations on the chemistry, mineralogy and petrology of some Apollo 11 lunar samples. *Proc. Apollo 11 Lunar Sci. Conf.* 93-128.

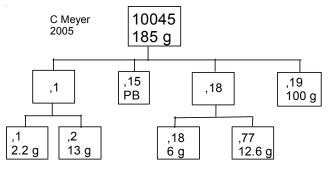
Beaty D.W. and Albee A.L. (1978) Comparative petrology and possible genetic relations among the Apollo 11 basalts. *Proc.* 9<sup>th</sup> Lunar Planet. Sci. Conf. 359-463.

Brown G.M., Emeleus C.H., Holland J.G. and Phillips R. (1970) Mineralogical, chemical, and petrological features of Apollo 11 rocks and their relationship to igneous processes. *Proc. Apollo 11 Lunar Sci. Conf.* 195-219.

Compston W., Arriens P.A., Vernon M.J. and Chappell B.W. (1970a) Rubidium-strontium chronology and chemistry of lunar material. *Science* **167**, 474-476.

Compston W., Chappell B.W., Arriens P.A. and Vernon M.J. (1970b) The chemistry and age of Apollo 11 lunar material. *Proc. Apollo 11 Lunar Sci. Conf.* 1007-1027.

Gay P., Bancroft G.M. and Brown M.G. (1970) Diffraction and Mossbauer studies of minerals from lunar soils and rocks. *Proc. Apollo 11 Lunar Sci. Conf.* 481-497.



Geiss J., Eberhardt P., Grogler N., Guggisbert S., Maurer P. and Stettler A. (1977) Absolute time scale of lunar mare formation and filling. *Phil. Trans. Roy. Soc. London* **A285**, 151-158.

Guggisberg S., Eberhardt P., Geiss J., Grogler N., Stettler A., Brown G.M. and Pecket A. (1979) Classification of the Apollo-11 basalts according to Ar<sup>39</sup>-Ar<sup>40</sup> ages and petrological properties. *Proc.* 10<sup>th</sup> Lunar Planet. Sci. Conf. 1-39.

Haskin L.A., Allen R.O., Helmke P.A., Paster T.P., Anderson M.R., Korotev R.L. and Zweifel K.A. (1970) Rare earths and other trace elements in Apollo 11 lunar samples. *Proc. Apollo 11 Lunar Sci. Conf.* 1213-1231.

James O.B. and Jackson E.D. (1970) Petrology of the Apollo 11 ilmenite basalts. *J. Geophys. Res.* **75**, 5793-5824.

Keil K., Bunch T.E. and Prinz M. (1970) Mineralogy and composition of Apollo 11 lunar samples. *Proc. Apollo 11 Lunar Sci. Conf.* 561-598.

Kramer F.E., Twedell D.B. and Walton W.J.A. (1977) **Apollo 11 Lunar Sample Information Catalogue** (revised). Curator's Office, JSC 12522

LSPET (1969) Preliminary examination of lunar samples from Apollo 11. *Science* **165**, 1211-1227.

McGee P.E., Warner J.L. and Simonds C.H. (1977) Introduction to the Apollo Collections. Part I: Lunar Igneous Rocks. Curators Office, JSC.

Murthy V.R., Evensen N.M., Jahn B.-M. and Coscio M.R. (1971) Rb-Sr ages and elemental abundances of K, Rb, Sr and Ba in samples from the Ocean of Storms. *Geochim. Cosmochim. Acta* **35**, 1139-1153.

Pepin R.O., Nyquist L.E., Phinney D. and Black D.C. (1970) Rare gases in Apollo 11 lunar material. *Proc. Apollo 11 Lunar Sci. Conf.* 1435-1454.

Schmitt H.H., Lofgren G., Swann G.A. and Simmons G. (1970) The Apollo 11 samples: Introduction. *Proc. Apollo 11 Lunar Science Conf.* 1-54.

Simpson P.R. and Bowie S.H.U. (1970) Quantitative optical and electron-probe studies of opaque phases in Apollo 11 samples. *Proc. Apollo 11 Lunar Sci. Conf.* 873-890.

Silver L.T. (1970) Uranium-thorium-lead isotopes in some Tranquillity Base samples and their implications for lunar history. *Proc. Apollo 11 Lunar Sci. Conf.* 1533-1574.

Sutton R.L. and Schaber G.G. (1971) Lunar locations and orientations of rock samples from Apollo missions 11 and 12. *Proc.* 2<sup>nd</sup> Lunar Sci. Conf. 17-26.

Wakita H., Schmitt R.A. and Rey P. (1970) Elemental abundances of major, minor, and trace elements in Apollo 11 lunar rocks, soil, and core samples. *Proc. Apollo 11 Lunar Sci. Conf.* 1685-1717.