

(sample studied by SXRD, crystalline materials detected) Epoxy potted butt



(crystalline materials detected by SXRD on this particle) Grid #1 Amorphous C (70nm~100nm thickness x15)



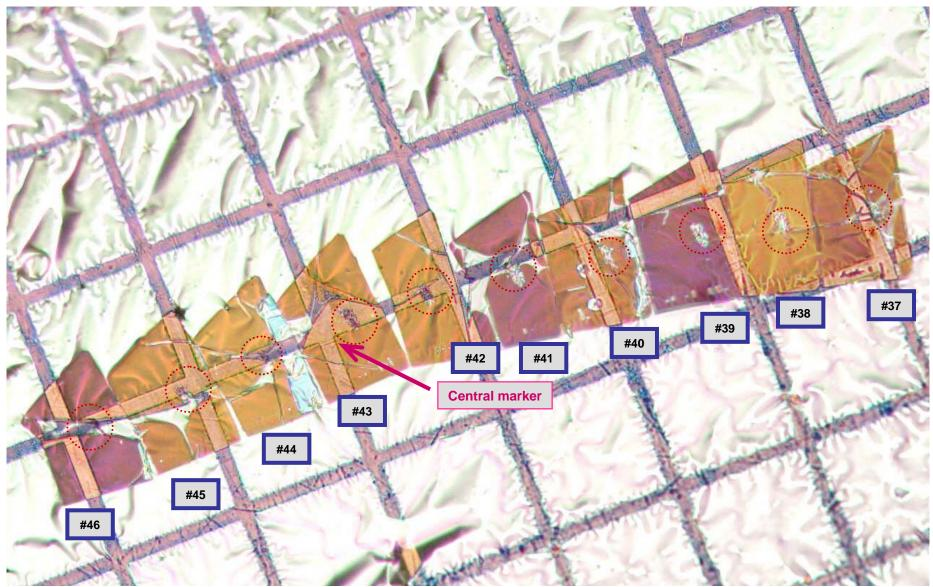
(crystalline materials detected by SXRD on this particle) Grid #2 Amorphous C (70nm thickness x11)



(crystalline materials detected by SXRD on this particle) Grid #3 Amorphous C (70nm thickness x10)



(crystalline materials detected by SXRD on this particle) Grid #4 Amorphous C (70nm thickness x10)



(crystalline materials detected by SXRD on this particle) Grid #5 Amorphous C (70nm thickness x10)

